

Secure furniture for challenging and dementia environments

NHS Contract Reference Ward, Residential and Mental Health Furniture 2013/S 022-033974 and FAG0000015347

contents

Challenging environments	4-5
pecification upgrades	6-7
ounge	8-31
 Sofas and armchairs Upholstered seating Occasional tables Tub style seating Display furniture 	
Dining • Dining and side chairs • Dining tables	32-43
abrics	44-45
Bedroom Bedroom furniture Beds and mattresses	46-57
Dementia	58-67
Sistro furniture	68-71
Pressure care	72-73
Seneral seating	74-83
looring	84-85
oft furnishings	86-89
Beautifully designed Bespoke furniture Professionally made Carefully installed In good company	90-97
pecification options	. 98-103





Welcome to Renray

Whether you're after a contemporary look or traditional styling, our furniture collections, floorings and soft furnishings are the perfect solution - for all types of challenging environment interiors. Combinations of lounge, dining and bedroom furniture work seamlessly together, creating clean cut and desirable spaces to live and work. With all of our ranges being available in a choice of colours, fabrics and wood finishes - the possibilities are endless!

High quality, durable furnishings, beautifully designed, professionally made and carefully installed by our own skilled teams of furnishing experts.



Secure furniture for challenging and dementia environments.



low secure

People with various types of challenging behaviour such as mental health, learning disabilities and dementia, require a safe and secure environment which recognises the varying needs of the person as a whole. Renray has numerous furniture ranges and offers interior designs tailored to the atmospheric and emotional needs of different user groups. Renray uses a variety of fabric colours and visual textures to soften the feeling of the room, soft furnishings such as curtains, cushions and comfortable chairs are also key in this.

medium secure

high secure







Standard specification

Don't be deceived by the name. It may be called Renray's 'Standard Specification' range, but it still represents some of the finest quality health care furniture on the market.

Furniture where excellence is the standard

In keeping with our reputation as the UK's leading supplier to the health care sector, Renray uses only the very best materials and calls upon some of the industry's most advanced production facilities to create products that are fit for purpose, stylish and designed to perform their function for many years into the future.

well built





Weighted chairs and plywood underside

making a difference

Optional CE specification upgrade

The Renray product range is broad enough to cover every conceivable aspect of health care - from stylish sofa collections to modern and traditional occasional furniture ranges, from dining chairs to beds and mattresses. There are times, however, when you need your health care furniture to go just that little bit further, perform just that little bit harder.

That's where your Optional Specification Upgrade range comes into its own.

Put simply, many of our products have been designed to incorporate those extra little touches that could make all the difference. So, you'll find that many of our bedroom furniture ranges, for instance, can be upgraded with features such as non-removable drawers, security screws and anti-ligature grooved shelves and handles. Or perhaps you require foam chairs with a concealed zip and flap rather than the standard Velcro fastening. Whatever your requirement, count on Renray to give you the solution you're looking for.



some of the Renray safety features





















Reinforced underside of Amber table.

Anti-ligature shelves

Non removable drawers

Piano hinges

Anti-ligature handles

25mm carcass

Solid wood structurina

Anti-ligature profile

Sloped edges for easy cleaning

Challenging environment specification as standard

This is a range of furniture from Renray that has been designed with the very particular needs of mental health and secure units in mind.

The result of extensive research, and collaboration with health care providers to ascertain their patients' most specific requirements, these products have been thoughtfully designed, carefully constructed and rigorously tested to ensure they withstand the rigors of even the most demanding conditions.

Reassuringly safe, secure and robust, they can also form part of a therapeutic environment for patients.















Belton armchairProduct code: BEL (or BELCE with CE spec upgrade)
H940 x W910 x D970mm
SH480mm



H940 x W1470 x D970mm

SH480mm

Harvard



Harvard armchair

Product code: HAC (or HACCE with CE spec upgrade)
H910 x W940 x D890mm
SH420mm



Product code: HA2S (or HA2SCE with CE spec upgrade)
H940 x W1410 x D970mm
SH420mm





Milan armchair

Product code: MIL (or MILCE with CE spec upgrade) H800 x W965 x D737mm

SH420mm



Milan 2 seater sofa
Product code: MIL2S (or MIL2SCE with CE spec upgrade)
H800 x W1560 x D737mm
SH420mm



Subtle colours and striking designs come together to create highly desirable lounge furniture for any location.

Portico

Portico 2 seater sofa

Product code: POR2S <mark>(or POR2SCE with CE spec upgrade)</mark> H970 x W1550 x D940mm SH480mm









Zircon armchair Product code: ZIRCE H780 x W920 x D830mm SH460mm





Zircon 2 seater sofa Product code: ZIR2SCE H780 x W1620 x D830mm SH460mm





14







Oakley chair Product code: OAK (or OAKCE with CE spec upgrade) H890 x W810 x D775mm SH480mm





Oakley 2 seater Product code: OAK2S (or OAK2SCE with CE spec upgrade) H890 x W1320 x D775mm SH480mm





Tilbury 2 seater sofa Product code: TIL2S (or TIL2SCE with CE spec upgrade) H790 x W1490 x D890mm SH460mm



Tilbury chair Product code: TIL (or TILCE with CE spec upgrade) H790 x W930 x D890mm SH460mm



Ruby compact chair

Product code: RUBCE H780 x W820 x D830mm SH460mm



Ruby compact 2 seater Product code: RUB2SCE H780 x W1520 x D830mm SH460mm



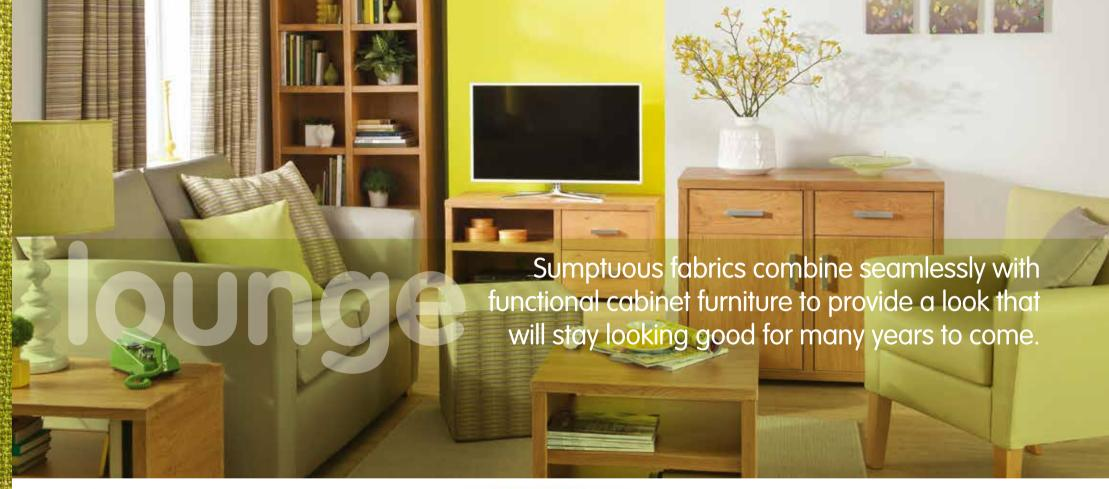




Ruby reinforced underside of chair.

See pages 102/3

















Uni coffee table
Product code: CTU

(or CTUCE with CE spec upgrade)
H508 x W600 x D600mm



Rectangular coffee table
Product code: CTR
(or CTRCE with CE spec upgrade)
H432 x W910 x D455mm



Circular coffee table

Product code: CTC (or CTCCE with CE spec upgrade) H640 x W23.62 x D6000mm

Circular coffee table low height

Product code: CTCL (or CTCLCE with CE spec upgrade) $H457 \times W23.62 \times D600 mm$







Somerford high back chair
Product code: SOM
(or SOMCEL with CE spec upgrade)
H940 x W740 x D830mm
SH480mm



Somerford high back wing chair Product code: SOMW (or SOMWCEL with CE spec upgrade) H940 x W740 x D830mm SH480mm





Teramo high back wing chair Product code: TERW (or TERWCEL with CE spec upgrade) H1160 x W700 x D700mm SH470mm and 520mm





Bunbury high back chairProduct code: BUN (or BUNCEL with CE spec upgrade)
H1020 x W830 x D9830mm
SH500mm



Footstools



Straight leg footstoolProduct code: SLF
H432mm



Venetian footstool Product code: V500 H432mm



Royal footstool
Product code: FRO
H457mm



Keats 2 seaterProduct code: KEA2S (or KEA2SCE with CE spec upgrade)
H9740 x W1520 x D970mm
SH480mm



ounde

Renray has developed a range of comfy seating for people with dementia. A culmination of great design, technical excellence and quality production. Incorporating a number of unique features designed to make life a little easier.



Chelford tub chair

Product code: CHELT (or CHELTCEL with CE spec upgrade)

H890 x W780 x D720mm

SH432mm



Chelford low back chair
Product code: CHELL (or CHELLCEL with CE spec upgrade)
H890 x W780 x D720mm
SH508mm



Product code: CHEL (or CHELCEL with CE spec upgrade)
H1060 x W780 x D720mm
SH460mm



Chelford 2 SEATER
Product code: CHELL2S (or CHELL2SCEL with CE spec upgrade)
H890 x W1560 x D720mm

890 x W1560 x D720mm SH508mm





Kingsley high back chair

Product code: KINH (or KINHCEL with CE spec upgrade) SH460mm and 510mm

Kingsley high back chair with wings

Product code: KINW (or KINWCEL with CE spec upgrade) H1041 x W610 x D711mm SH460mm and 510mm



Kingsley low back chair

Product code: KINL (or KINLCEL with CE spec upgrade) H838 x W610 x D711mm SH460mm and 510mm

Kingsley low back 2 seater

Product code: KINL2S (or KINL2SCEL with CE spec upgrade) H838 x W1219 x D711mm SH460mm and 510mm

reception, day rooms counselling rooms







Latina high back chairProduct code: LATH (or LATHCEL with CE spec upgrade)
H1150 x W750 x D790mm
SH460mm and 510mm



Latina low back chairProduct code: LATL (or LATLCEL with CE spec upgrade)
H860 x W750 x D730mm
SH460mm and 510mm

reception, day rooms and counselling rooms



Oulton high back chair

Product code: OUL (or OULCEL with CE spec upgrade)

H1100 x W720 x D760mm

SH510mm

Oulton low back chair

Product code: OULL (or OULLCEL with CE spec upgrade)

H810 x W740 x D670mm

SH510mm

Renray's expertise in style features sculptured arms and curved backs for ultimate comfort and functionality.





Amber coffee tables



Amber circular low coffee table (ce)
Product code: AMBCTCLCE
H460 x W600 x D600mm



Amber rectangular coffee table (ce)
Product code: AMBCTRCE
H460 x W900 x D600mm



Amber oval coffee table (ce)
Product code: AMBCTOCE
H460 x W100 x D560mm



Amber square coffee table (ce)
Product code: AMBCTSCE
H460 x W600 x D600mm

Amber and Quartz ranges are manufactured to a challenging environment specification as standard.









Rimini dressing chair

H830 x W580 x D630mm SH480mm



Napoli chair Product code: RMI (or RMICEL with CE spec upgrade) Product code: NAP (or NAPCEL with CE spec upgrade) H865 x W590 x D590mm SH480mm



Quartz circular low coffee table (ce) Product code: QUACTCLCE H460 x W750 x D750mm





Jasper armchair Product code: JASCE H865 x W600 x D670mm SH460mm



Jasper wide chair (no arms) Product code: JASNAWCE H840 x W670 x D720mm SH460mm



Quartz square low coffee table (ce) Product code: QUACTSLCE H460 x W560 x D560mm



Certain things never go out of style. Our collection of occasional chairs offers long-lasting looks, quality and durability. Available in an extensive choice of fabrics and wood finishes.

Tubs and occasional chairs









Product code: OULL

(or OULLCEL with CE spec upgrade)

H810 x W740 x D670mm

SH510mm



Product code: LATL (or LATLCEL with CE spec upgrade) H860 x W750 x D730mm SH460mm and 510mm













Manhattan circular low coffee table
Product code: MHNCTCL
H460 x W600 x D600mm



Manhattan circular coffee table
Product code: MHNCTC
H640 x W600 x D600mm



Manhattan square low coffee table
Product code: MHNCTSL
H460 x W600 x D590mm



Manhattan lamp table Product code: MHNLT H760 x W610 x D460mm



Manhattan media unit Product code: MHN740 H530 x W1170 x D455mm



Manhattan sideboard Product code: MHN722 H840 x W900 x D500mm



Manhattan double cube display Product code: MHN751 H1800 x W420 x D400mm



Manhattan standard spec

Manhattan double cube display
Product code: MHN752
H1800 x W840 x D400mm









Denver sigle and double cube display units Product code: (Single) DEN751 H1800 x W420 x D400mm (or DEN751CE with CE spec upgrade) Product code: (Double) DEN752 H1800 x W840 x D400mm (or DEN752CE with CE spec upgrade)



Denver media unit Product code: DEN740 (or DEN740CE with CE spec upgrade) H650 x W840 x D590mm



Denver 2 drawer bookcase Product code: DEN762 (or DEN762CE with CE spec upgrade) H1000 x W900 x D350mm



Denver bookcase Product code: DEN761 (or DEN761CE with CE spec upgrade) H1000 x W900 x D350mm



Denver sideboard Product code: DEN722 (or DEN722CE with CE spec upgrade) H840 x W900 x D500mm



Denver 4 drawer sideboard Product code: DEN724 (or DEN724CE with CE spec upgrade) H840 x W1400 x D500mm

Denver lounge collection allows you to create practical and comfortable surroundings very easily.

Denver standard spec

Denver optional CE spec







Challenging Environments COLLECTION

This refreshing collection of practical yet stylish dining furniture is sure to **create impact**, whatever the setting. The **favourite choice** of challenging environments, hotels, care homes and housing associations. With many items available on express delivery terms, ensuring that your project deadlines can be achieved.



The Manhattan dining range - giving you the option to fully furnish your entire accommodation with this tasteful style of stunning furniture.







Kensington dining chair Product code: KEN H855 x W475 x D530mm SH470mm



Kensington dining chair with arms Product code: KENWA H840 x W550 x D560mm SH440mm





Arezzo dining chair Product code: ARE H880 x W470 x D530mm SH450mm



Arezzo dining chair with arms Product code: AREWA H880 x W550 x D590mm SH450mm

The quality of design and solid construction of our furniture can turn the dining room of your dreams into a reality.









Finland side chair (stackable)

Product code: F833 (or F833CE with CE spec upgrade) H850 x W550 x D530mm SH483mm



Finland chair with arms (stackable)

Product code: F834 (or F834CE with CE spec upgrade) H850 x W550 x D530mm SH483mm



Finland chair with straight arms (stackable)

Product code: F835 (or F835CE with CE spec upgrade) H850 x W550 x D530mm SH483mm





Venetian side chair
Product code: V010
(or V010CE with CE spec upgrade)
H820 x W580 x D550mm
SH457mm



Venetian side chair with arms
Product code: V020
(or V020CE with CE spec upgrade)
H820 x W580 x D550mm
SH457mm



Venetian side chair (stackable)
Product code: V010
(or V010CE with CE spec upgrade)
H820 x W580 x D550mm
SH457mm



Venetian side chair with arms (stackable)
Product code: V020
(or V020CE with CE spec upgrade)
H820 x W580 x D550mm



Venetian low back chair Product code: V080 (or V080CE with CE spec upgrade) H864 x W580 x D610mm SH457mm



Venetian low back chair with arms
Product code: V300
(or V030CE with CE spec upgrade)
H864 x W584 x D610mm
SH457mm





Dining tables



Circular dining table
Product code: DTC
(or DTCCE with CE spec upgrade)
H760 x W1070 x D1070mm



Rectangular dining table
Product code: DTR
(or DTRCE with CE spec upgrade)
H760 x W1520 x D910 mm



Square dining table
Product code: DTS
(or DTSCE with CE spec upgrade)
H760 x W910 x D910mm



2 seater dining table
Product code: DT2S
(or DT2SCE with CE spec upgrade)
H760 x W914 x D610mm

Dining tables optional CE spec

- Corner wooden blocks
 - L plate bracke
- Security screv





Rose dining chair
Product code: ROS
(or ROSCE with CE spec upgrade)
H840 x W830 x D510mm
SH457mm



Rose dining chair with arms
Product code: ROSWA
(or ROSWACE with CE spec upgrade)
H840 x W830 x D510mm
SH457mm



Coral



Coral dining chair
Product code: COR
(or CORCE with CE spec upgrade)
H840 x W430 x D520mm
SH460mm



Coral dining chair with arms
Product code: CORWA
(or CORWACE with CE spec upgrade)
H820 x W535 x D520mm
SH460mm







Citrine dining chair
Product code: CIT (or CITCE with CE spec upgrade)
H835x W425 x D530mm
SH450mm



Citrine dining chair with arms

Product code: CITWA (or CITWACE with CE spec upgrade)

H835x W520 x D530mm

SH450mm







Chelford dining chair
Product code: CHE
(or CHECE with CE spec upgrade)
H889 x W495 x D470mm
SH457mm



Chelford dining chair with arms
Product code: CHEWA
(or CHEWACE with CE spec upgrade)
H889 x W495 x D470mm
SH457mm



Chelford dining chair with skids
Product code: CHES
(or CHESCE with CE spec upgrade)
H889 x W495 x D470mm
SH457mm



Chelford dining chair with arms and skids
Product code: CHEWAS
(or CHEWASCE with CE spec upgrade)
H889 x W495 x D470mm
SH457mm



Amber dining tables



Amber circular dining table
Product code: AMBDTCCE
H775 x W1100 x D1100mm



Amber rectangular dining table
Product code: AMBDTRCE
H775 x W1500 x D900mm

Amber circular dining table
Product code: AMBDTSCE
H775 x W900 x D900mm



Underside of Amber table.

Amber standard CE spec

- 30mm thickness
- Veneer finis
- Security screws



Flint standard CE spec

• 18mm plywood frame surrounded by 9mm flexi-ply

Quartz standard CE spec

- 36mm thickness
- Laminate finish
- Security screws



Flint curve cube Product code: FLICCCE H460 x W500 x D500mm SH460mm



Flint curve drumProduct code: FLICDCE
H460 x W500 x D500mm
SH460mm



Flint curve single unit
Product code: FLICUCE
H460 x W600 x D500mm
SH460mm



Flint curve 2 seater
Product code: FLIC2SCE
H460 x W1090 x D525mm
SH460mm





Quartz circular dining table (ce)
Product code: QUADTCCE
H762 x W1073 x D1073mm



Quartz Square dining table (ce)
Product code: QUADTSCE
H762 × W910 × D910mm



Quartz circular pedestal dining table (ce)Product code: QUADTPCE
H762 x W1073 x D1073mm







H1035 x W480 x D560mm

SH460mm



Choice

We work with all the major fabric suppliers in the UK to ensure you receive the finest choice of performance fabrics.

With literally thousands of combinations of colours, fabrics and styles, your scheme will be unique to you.

Fabric samples can be sent upon request.

Suitability

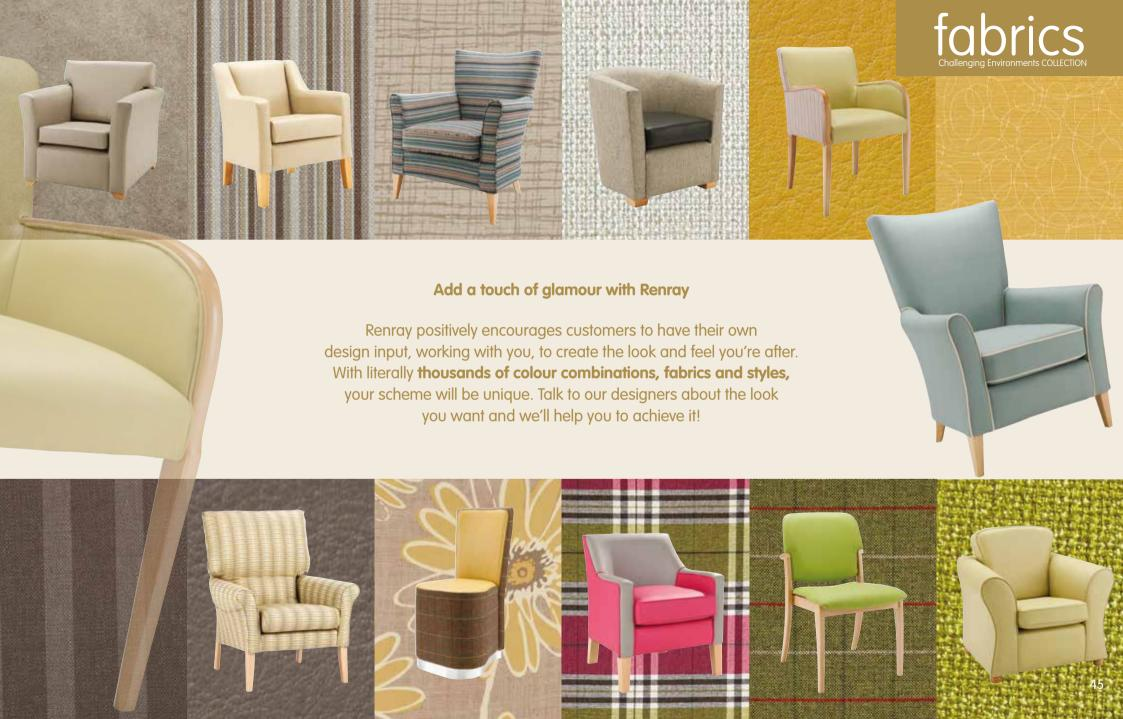
Renray is the leader in soft furnishings for healthcare and challenging environments. Our versatile outlook means we can offer a range of styles combined with complementary fabrics and soft furnishing accessories. From traditional elegance to practical contemporary styling - we are able to enhance any room.

5 year warranty

On curtains, chair frames and bedroom furniture.











Renray recognises how highly **important** it is for residents to be able to **personalise** their own room - recreating a **home from home** feeling. Our bedroom collection goes a long way to helping to achieve this and offers **high levels of comfort**, design and functionality - a proven formula for **success**.



Denver 18mm



Denver 4 drawer single dressing table Product code: DEN514 (or DEN514CE with CE spec upgrade) H660 x W991 x D760mm



Denver 4 drawer chest Product code: DEN245 (or DEN245CE with CE spec upgrade) H838 x W762 x D457mm



Denver 3 drawer chest Product code: DEN235 (or DEN235CE with CE spec upgrade) H660 x W762 x D457mm



Denver 3 drawer bedside unit Product code: DEN117 (or DEN117CE with CE spec upgrade) H660 x W457 x D457mm



Denver bedside unit with door Product code: DEN116 (or DEN116CE with CE spec upgrade) H660 x W457 x D457mm

Venetian



See pages 102/3



Product code: OULL (or OULLCEL with CE spec upgrade) H810 x W740 x D670mm SH510mm



Wave cube Product code: WAVC H450 x W5450 x D450mm SH450mm



Venetian side chair with arms Product code: V020 (or V020CE with CE spec upgrade) H820 x W580 x D550mm SH457mm















Denver wardrobe
Product code DEN315 or DEN315S with sloping top
(or DEN315CE or DEN315CES with optional CE upgrades)
H1829 x W762 x D533mm



Denver 2 drawer wardrobe
Product code: DEN325 or DEN325S with sloping top
(or DEN325CE or DEN325CES with optional CE upgrade)
H1829 x W762 x D533mm



Denver top box
Product code: DEN415
(or DEN415CE with optional upgrade)
H406 x W762 x D533mm



Denver wardrobe with sloping top







Stretford divan bed Product code: BEDSB H345 x W910 x D1910mm



Nautilus mattress (shown on Strefford bed above)

Product code: NM

H175 x W915 x D1905mm

Abbey



Abbey single bed (base only) includes head and foot board

Product code: BEDAB H880 x W970 x D2025mm

Abbey bed with dimple base (inset image)

Product code: ABEDS H880 x W970 x D2025mm





Denver box bed (ce)
Product code: DENSB971CE
H460 x W971 x D1962mm
18mm thickness and security screws.





Jetbed (ce)Product code: JETBEDCE
H416 x W930 x D1937mm



Bornite mattress (shown on Jetbed)
Product code: BM7CE welded seams

Product code: BM7CE welded sear H175 x W900 x D1900mm

Dearoom

Certain things never go out of style - that's because they have been designed to last.



See pages 102/3



See pages 102/3



See pages 102/3







Denver Plus 25mm cut out



Teramo low back chair Product code: TERL (or TERLCEL with CE spec upgrade) H840 x W670 x D640mm SH460mm and 510mm



Flint curve drum (ce) Product code: FLICDCE H460 x W500 x D500mm SH460mm See pages 42, 43, 75 and 78 for more of the Flint range.



Denver Plus 25mm bedside unit with door (ce) Product code: DENC116CE25 H660 x W457 x D457mm



Denver Plus 25mm 4 drawer chest (ce) Product code: DENC245CE25 H838 x W762 x D457mm



Denver wardrobe (ce) Product code: DENC315CE25 H1829 x W762 x D533mm

Manufactured as standard













25mm carcass



Non removable drawer







Denver Plus 25mm



Denver Plus 25mm wardrobe (ce) Product code: DEN25315CE H1829 x W762 x D533mm



Denver Plus 25mm 4 drawer single dressing table (ce) Product code: DEN25514CE H660 x W991 x D760mm



Denver Plus 25mm 4 drawer chest (ce) Product code: DEN25245CE H838 x W762 x D457mm



Denver Plus 25mm bedside unit with door (ce) Product code: DEN25116CE H660 x W457 x D457mm







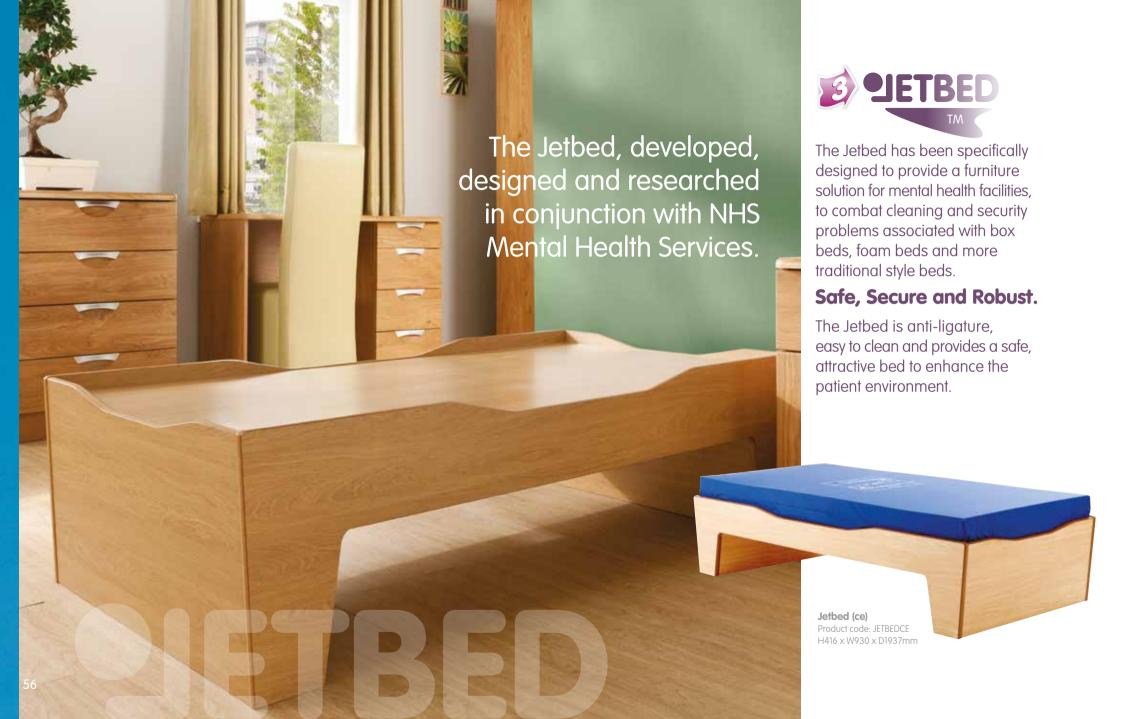
Tanzanite tub chairProduct code: TANTCE
H790 x W790 x D700mm
SH480mm





Flint dining chair (ce)
Product code: FLICE
H1035 x W480 x D560mm
SH460mm









Jetbed FEATURE Jetbed BENEFIT Profiled leg. Reduced ligature risk when bed stood on end. Head and foot panels integral. Reduced risk of head and foot panels being 'kicked' off as part of the solid structure.

Easier to move compared to box beds. Enables deep cleaning and security inspections.

Easy cleaning, infection control friendly.

Prevent water ingress, easy cleaning, tamper proof.

18mm or 25mm, solid wood internal structure. Solid, heavy and robust.

Reduced lip.

All edges inc floor facing lacquered.

All panels laminated MDF. Hard wearing, scratch resistant and fully wipeable.

NO PVC taped edges. More durable, no fluid ingress, tamper proof.

Optionally sealed, during construction. Less risk of 'picking', more reliable solution.

No visible screws. No risk of tampering, safe and secure.



Solid wood structuring Sloped edges for easy cleaning

Jetbed standard CE spo

18mm laminate panels.No visible fittings.

Jetbed optional CE spe

Bornite mattress

• All foam welded seams

Bornite foam mattresses for when **safety and comfort are key.**



Bornite mattresses (ce)

5" welded seams Product code: BM5CE H125 x W900 x D1900mm

7" welded seams Product code: BM7CE H175 x W900 x D1900mm

7" with integral pillow and welded seams

Product code: BM7IPCE H175 x W900 x D1900mm

5" heavy duty, anti vandal and welded seams

Product code: BMV5CE H125 x W900 x D1900mm

7" heavy duty, anti vandal and welded seams

Product code: BMV7CE

H175 x W900 x D1900mm

4" firm, stitched seams

Product code: BMF4CE H100 x W900 x D1900mm



Bornite foam base with welded seams (ce)

Product code: BB21CE H535 x W900 x D1900mm

Bornite mattress optional CE spec

Bornite mattress standard CE spec • Crib 5.



Working with the care sector on a daily basis, Renray is always up to date with the ever changing needs of dementia care - that's why we are always open to designing and producing bespoke products to cater for special requirements.

All products in the Renray Dementia collection have soft **rounded corners** for safe movement by residents; perspex panels to help with visual impairment and features such as open viewing sections in wardrobes to hang next-day clothes

About Dementia

It is reported that within a few years one million people in the UK will have some form of dementia. Already two thirds of residents in care homes and a quarter of patients in hospital beds have dementia. (Data source: Alzheimer's Society).

There are many different causes of dementia. **Dementia affects people in different ways** and at different times and whilst some people will have **cognitive impairments**, others develop **visual impairments**.





The combination of impairments can result in individuals feeling anxious, confused and uncertain. As a better understanding of dementia, based on clinical research, has become available so the philosophy of "person centred care" has become the accepted approach aimed at offering as much independence and stimulation as possible, within safe boundaries, for each individual.

The effects of dementia on the individual mean that there is a need to adapt their environment to offer the best possible facilities to assist them in their daily living. This impact on the care setting therefore affects the features and designs of furnishings within the dementia environment.

At Renray Healthcare, using **our many years of experience** producing furniture for the NHS and care homes, we have designed and manufactured a range of furniture to help those with impairments created by dementia. **We have undertaken research, with leading clinical and academic experts,** to be sure our range meets the varying needs, including **stimulation and functionality**, of those with dementia.

Renray products are innovative, durable, safe and well built.





Features and benefits of our range to help those with impairments

From our research and discussions with dementia care clinicians, providers and academics, we have ensured that important **relevant features are always included** in the Renray furniture for those with impairments. All our dementia friendly furniture includes benefits which relate to health and safety and help with nursing needs, many of which are already build into Renray products as standard.

Our range is produced in "Pippy Oak", so this full range looks consistent and it adopts the right colour ways, grain patterns and robust handles which are important features for those with dementia.

Our specialised furniture range

The important features and benefits of the range include:

- Vinyl wrapped with curved, smooth edges and corners for safety
- Easy wipe clean surfaces for infection control
- Plain and simple wood grain, so it doesn't cause confusion or concern (which can happen to some dementia sufferers)
- Contrasting, clearly visible easy to use handles
- Viewing panels, so items within can be seen, helping with cognitive and visual impairments
- Strong and durable
- Stable and comfortable seating allows for prolonged periods of sitting
- Subtle patterns to fabrics



With a growing number of specialised dementia care facilities being opened throughout the UK, Renray has developed a **completely new range for people with dementia**. A culmination of **great design, technical excellence** and **quality production,** this refreshingly different collection incorporates a number of unique features designed to **make life a little easier** with these functionally obvious products.







Lowest height 275mm



Full height 675mm



4 part profiling system to maximise comfort and improve postural support. Helps to reduce pressure shear and friction.



Optional Trendelenberg/reverse Trendelenberg tilt.



Easy storage, transport and assembly.

Elite profiling bed

Product code: E2000L H275-675 x W1040 x D2200mm

Elite profiling bed

Product code: E2060L H200-600 x W1040 x D2200mm



Elite profiling bed
Product code: E2000L
H275-675 x W1040 x D2200mm

Elite profiling bed
Product code: E2060L
H200-600 x W1040 x D2200mm

The E2000 Profiling bed incorporates the functionality of a clinical profiling bed with the aesthetic appeal of a modern domestic bed.

Key Features

- Low height 275mm
- Electric backrest, knee break and height adjustment
- Advance profiling for reduced pressure, shear and friction
- Safe working load 180kg
- Integrated mattress platform extension
- Removable head and foot ends
- All areas are easily accessible for cleaning
- Colour match to bedroom furniture using vinyl wrap
- Handset lockout
- Battery back up option
- Optional Trendelenberg/reverse Trendelenberg tilt
- Regulatory Compliance ISO EN60601-2-52
- EMC Compliance BS EN60601-1-2
- Electric shock protection class II type B

Accessories available

- Full length wooden side rails
- Height extensions for full length side rails
- Lifting pole
- IV Pole
- Bumper pads
- Fall mat

Full details of the E2000 Profiling bed are available in a separate brochure. Please call our Sales Office on 01606 593456 for your copy.



Elite pressure reducing foam mattress
Product code: E4000
With two way stretch, vapour permeable cover







Over the last 10 years Squirrel Medical has been developing air mattresses with improved features to better meet the changing demands of the care home sector. In particular Squirrel has developed a range of ultra-low profile mattresses that provide exceptional pressure area care and comfort. In addition the designs offer a reduced mattress depth and a firmer lying surface that help reduce falls from bed.

The low profile of the mattress ensures the 22cm clearance needed from the top of the mattress surface to the top of the side rails is easily achieved without the need for side rail height extensions. All mattress systems come with one of our "Whisper Quiet" range of pumps with quick fit hose connectors and a zip-off top cover for improved infection control.

Diamond mattress replacement system

The Diamond is the ultimate pressure relief mattress replacement system, suitable for high to very high risk users. The Patent Protected Diamond range incorporates our Ventilated "Stacked-cell" technology delivering exceptional care and comfort. It is effective both in the prevention and treatment of pressure ulcers, with minimal movement. Ultra two way stretch top cover with a tough water-proof, non-slip base. Designed to be easy to use and maintain.

For more information and clinical references visit our website **www.squirrelmedical.com**



Dormir mattress replacement system

The Dormir is a dynamic hybrid mattress replacement system, which combines alternating air technology with the subtle use of foam, suitable for medium to high risk users.

The Dormir provides high levels of care and comfort with a low profile 13cm mattress. Reducing the mattress depth to 13cm takes away the need for extra height sides whilst increasing the level of stability for a resident getting out of bed or transferring from a wheelchair

With a two way stretch top cover and innovative cell technology, the Dormir mattress delivers a high level of comfort.

Apollo overlay mattress

A high quality, cost effective "Over-lay" mattress system for medium risk users, that can be used in conjunction with either a standard foam mattress or the Renray Elite "Under-Lay" mattress to help maintain the required 22cm side rail height above the mattress surface.

Diamond pressure relieving mattress replacement system (Shown on the E2060L Elite low profiling bed)

- Suitable for high to very high risk users
- Dynamic low profile mattress replacement system
- Static and alternating modes providing flexible care options
- Easy to use and maintain



Dormir mattress features

- Suitable for medium to high risk users
- Simple to operate and maintain
- Adjustable pressure setting for optimal patient comfort
- Whisper quiet motor does not disturb sleep
- Low profile of 13cm



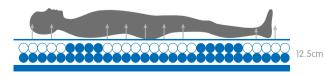


Apollo Overlay mattress features

- Suitable for medium risk users
- Simple to use and maintain
- To be used over a foam mattress or underlay mattress
- Adjustable comfort setting
- Whisper quiet motor does not disturb sleep







Ultra low profile mattress



the next generation of care

Innovative mattress development company Squirrel Medical has partnered with Renray Healthcare to provide **beautifully designed beds** and **dynamic mattress solutions** for the care sector.



Boston dementia

Wardrobes

Available with an open section or with a perspex viewing panel, designed to help those residents with cognitive and/or visual impairments. Tomorrow's choice of clothes can be displayed in an open section or alternatively can be seen through the perspex panel.

Bedside unit

With lockable top drawer enables storage of medicines and valuables. The perspex viewing panel helps those with cognitive and/or visual impairments.



Boston 3 drawer dressing table with perspex panels Product code: BS514P H762 x W1143 x D457mm



Boston 4 drawer chest with perspex panels Product code: BS245P H610 x W762 x D457mm



Boston lockable bedside unit with perspex panel Product code: BS116LP H660 x W445 x D457mm



Boston lockable memory box with perspex panel Product code: BS810P H600 x W300 x D104mm



Boston headboardProduct code: BS600
H800 x W900 x D18mm



Boston wall mirror Product code: BSWM H1120 x W425mm



Boston wardrobe with 2 doors and an open section Product code: BS335 H1829 x W762 x D584mm



Boston wardrobe with perspex panel Product code: BS315P H1829 x W762 x D584mm

STRUMARO SPECIFICATION OF THE SPECIFIC


See pages 102/3

dementia





with contrast piping
Product code: CHEL+CP
(or CHELCEL+CP with optional CE upgrade)
H1060 x W780 x D720mm
SH460mm



(or CHECE with optional CE upgrade) H889 x W495 x D470mm SH457mm







Chicago



Chicago wardrobe Product code: CH315 H1825 x W850 x D600mm



Chicago lockable bedside unit Product code: CH116 H657 x W570 x D457mm



Chicago 4 drawer chest Product code: CH245 H832 x W872 x D457mm





Modica high back chair with wings
Product code: MODW
(or MODWCEL with optional CE upgrade)
H1160 x W830 x D700mm
SH470 and 520mm



Modica low back chair
Product code: MODL
(or MODCEL with optional CE upgrade)
H840 x W760 x D640mm
SH470 and 520mm





Monza chair Product code: MON H860 x W460 x D590mm











Rimini dressing chair

Product code: RMI (or RMICEL with CE spec upgrade) H830 x W580 x D630mm SH480mm





Belton 2 seater sofa

Product code: BEL2S (or BEL2SCE with CE spec upgrade) H940mm x W1470mm x D970mm SH480mm



Chelford tub chair

Product code:
CHELT (or CHELTCEL with CE spec upgrade)
H890 x W780 x D720mm
SH432mm





Bistro circular coffee tableProduct code: OXB1CC6
H470 x 600mm dia.



Bistro square coffee tableProduct code: OXB1CS6
H470 x W600 x D600mm



Mars

Mars bistro chair Product code: MARS H830 x W515 x D490mm SH460mm



Mars bistro chair with seat pad
Product code: MARS1
H830 x W515 x D490mm
SH460mm



Mars bistro chair with arms Product code: MARSWA H830 x W630 x D610mm SH460mm





A good seating position and correct chair dimension encourage a proper sitting posture, helping you to cope more readily with the physical challenges of daily living and enhancing normal body functions - such as respiration. They also provide better pressure area care, maximising the surface over which your weight is distributed - on the one hand, reducing pressure, on the other facilitating independent movement and postural changes.

the Renray guide to good seating and posture



Seat too wide

Offers no support or stability, the body tends to lean to one side, putting pressure on ischial tuberosities.



Seat too high

Difficult to get into and no support for the feet, leading to ankle deformities and restriction of blood flow at the back on the thigh. Heels are at risk when the patient shuffles forward for comfort.



Seat too low

An individual's body weight is supported on a small area, leading to high pressures under the coccyx and buttocks. Feet pushed forward for stability increases heel pressure.



Seat too narrow

Risk of pressure damage to Trochanters. Difficult to get in and out of the chair due to limited movement.



Seat too short

The body weight is supported on a small area.

The feet are used for balance and posture, leading to high pressures and discomfort, especially under the thigh.



Seat too long

Causes high pressures, especially on the back of the knees and sacrum due to limited knee and ankle flexion, leading to poor posture.



At Renray we are famous for our technical and clinical expertise which ensures that our products not only look good, but are specially designed for comfort, durability and long term performance.

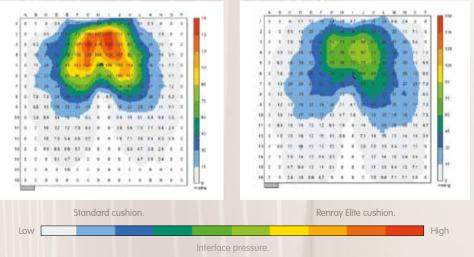
pressure care

Are you sitting comfortably?

To ensure good posture, pressure area care, as well as comfort, it is important to have a correctly fitted chair and cushion.


Humans vary significantly in size and build. In some situations, it is sufficient to design for the smallest or largest likely dimension. In other situations, adjustable benches, chairs or devices are required for the full range of people. Renray is an expert in designing products in accordance with the latest scientific evidence. So, we don't just create comfort, we build it in from day one and have the clinical and technical expertise to back it up.

This sets us apart from the rest.



The Renray Elite cushion has been specially formulated to reduce concentrations of pressure on the patient while seated, resulting in additional comfort levels.











Whether you're looking for **traditional** style or a more **modern** and **contemporary** feel, Renray offers a **vast range of designs** in soft seating, that allows you to add your own personal touch to your project, helping you to **create the ideal environment.**

Flint

Flint curve games chair Product code: FLICGCE H790 x W600 x D900mm SH400mm







Venetian side chair with easy grip arms (stackable)

Product code: V020 (or V020CE with CE spec upgrade) H820 x W580 x D550mm SH457mm



Venetian side chair (stackable)

Product code: V010 (or V010CE with CE spec upgrade) H820 x W580 x D550mm SH457mm



Venetian chair (stackable)

Product code: V080 (or V080CE with CE spec upgrade) H864 x W580 x D610mm SH457mm



Venetian medium back chair with arms

Product code: V310 (or V310CE with CE spec upgrade) H1041 x W584 x D610mm SH457mm



Venetian tub chair (stackable)

Product code: V300 (or V300CE with CE spec upgrade) H864 x W584 x D610mm SH457mm



Venetian high chair with arms

Product code: V230 (or V230CE with CE spec upgrade) H820 x W580 x D550mm SH457mm



Finland side chair (stackable)

Product code: F833 (or F833CE with CE spec upgrade) H850 x W550 x D530mm SH483mm



Finland chair with arms (stackable)

Product code: F834 (or F834CE with CE spec upgrade) H850 x W550 x D530mm SH483mm







Finland chair with straight arms (stackable)

Product code: F835 (or F835CE with CE spec upgrade) H850 x W550 x D530mm SH483mm





Flint robust seating



Flint curve 2 seater Product code: FLIC2SCE H460 x W1090 x D525mm SH460mm



Flint curve cubeProduct code: FLICCCE
H460 x W500 x D500mm
SH460mm



Flint curve single unit Product code: FLICUCE H460 x W600 x D500mm SH460mm



Flint curve drumProduct code: FLICDCE
H460 x W500 x D500mm
SH460mm





Wave Soft seating



Wave chair Product code: WAVL H850 x W560 x D830mm SH450mm



Wave drum Product code: WAVD H450 x W450 x D450mm SH450mm



Wave corner Product code: WAVN H450 x W880 x D500mm



Wave cube Product code: WAVC

Comfort and strength with a clean and practical design.





Elite high back chair

Product code: E600 SH483 x SW502 x SD457mm

Supplied as standard: Pressure reducing

seat cushion and housekeeping wheels

SH 19" (16", 17", 18", 20", 21" or 22" optional)



Elite high back chair (no wings)
Product code: E601 SH483 x SW502 x SD457mm
Supplied as standard: Pressure reducing
seat cushion and housekeeping wheels
SH 19" (16", 17", 18", 20", 21" or 22" optional)

general and ward seating and furniture

The Elite, designed using anthropometric data, highlighting 13 critical dimensions to achieve good sitting posture.

Integral wing Without wing Size identification disk Pressure reducing cushion Housekeeping wheels

















Enterprise
3 drawer locker in Beech Product code: PL3 H850 x W450 x D470mm



Enterprise
3 drawer locker in Grey Product code: PL3 H850 x W450 x D470mm



Enterprise overbed table in Beech Product code: PT10K Height range 710mm to 1080mm









Easy to grip arms to assist people getting to their feet.

general and





H1210 x W580 x D630mm

SH483mm

2 Balero



Balero low back chair with arms Product code: BL105 H940 x W580 x D635mm

SH483mm





Here at Renray we provide an extensive range of carpets to suit any requirement. Our carpets are hardwearing and minimise the effect of visual soiling. We understand the demands of the healthcare market and can offer products to aid infection control. The carpets are also designed to offer extra comfort, thermal insulation and sound absorption. We have a wide range of colours, patterns and styles, making it easy to select a carpet that complements your interior. With years of experience and expert advice always at hand, we provide a full quotation,

measurement and nationwide fitting service for all floor coverings by our own uniformed fitters. Slip resistant safety flooring for wet areas and wood effect finishes for areas such as lounges and dining rooms are also available. We offer a full sampling service for colour schemes and colour boards and a dedicated Account Manager will work with you to achieve your desired look. Using Warm Natural wood tones or bright coloured flooring, there is a wide choice of flooring available to create welcoming yet

practical environments and are ideal where safety and aesthetics cannot be compromised.

Polyflor

Polysafe Wood FX PUR hardwearing safety flooring featuring authentic and contemporary wood designs.

Specification:

Slip resistant > 36 (pendulum wet test - 4S Rubber/Slider 96). Conforms to EN 13845. 50,000 cycles abrasion test. 100% recyclable.

Altro

Altro Walkway VM20 Versatile Hard-Wearing Safety Flooring Altro WalkwayTM features bright and subtle colours, as well as decorative chipped options. The varied selection of colour provides enhanced design flexibility for broad applications in functional areas. A 2mm homogeneous, slip-resistant, resilient safety floor.

Specification:

Tested to DIN 51130 Rated R10 > 36 on the pendulum test





As part of our complete **start to finish solution**, Renray takes great care in providing appropriate flooring solutions to complement our furniture and soft furnishing schemes. This is why we only deal with the **finest suppliers** of carpet and flooring materials that are **specially designed for use in demanding environments** where safety and cleanliness are high on the list of priorities.







tlooring

Altro Timbersafe 11 Safety Flooring features nine finishes of true wood-look, sparkle-free safety flooring for busy, visible public areas where spills may create a slip hazard. These warm, natural tones create welcoming yet practical environments and are ideal where safety and aesthetics cannot be compromised.

Mood boards

It all starts with the mood boards. Our interior designers work with you to create the look you're after and put together the scheme you require. With literally thousands of combinations of colours, fabrics and styles, your scheme will be unique to you. Our skilled designers and estimators then go on site to take precise measurements and planning begins. We'll talk you through your design package making sure it meets your expectations and that there are no surprises at the end, keeping you informed every step of the way. We then set to work, always in sync with your agreed deadlines, with any unforeseen issues being reported and resolved collaboratively. The process is complete when our own national team of fitters carefully install everything to your complete satisfaction. It is this complete 'start to finish' solution that really sets Renray apart.

Renray has something to suit everyone. From a contemporary eyelet curtain to a traditional pinch pleat style, we can enhance your look with a wide selection of fashionable flame retardant fabrics and styles. All of our curtains are weighted, and feature mitred corners and blind hems as standard.

Quality comes as standard

- 100% fullness.
- Mitred corners.
- 220g (standard weight) other options are available.
- Blackout/sateen/polyester lining.
- Blind hems.
- Weighted joints and corners (weights can be removed on request, please specify on your order).

Quotation process

For new builds and cubicle arrangements quotations can be made using floor plans and elevations/window schedules. For existing buildings quotations, we can arrange for a no obligation site survey to be carried out by one of our Area Sales Managers or National Estimators

Fitting

We operate a full fitting service carried out nationwide by our own teams of uniformed, professional fitters.

Fabrics

We promote the use of inherently flame retardant polyester fabrics.

- Guaranteed to be flame retardant for the lifetime of the product.
- Machine washable.
- Minimal shrinkage during washing.
- Minimal care required little or no ironing required after laundering.

Please note: Fabric samples can be sent upon request.

Bespoke design

Site measuring and estimation

Presenting the schemes



Production and make up



Finished to perfection



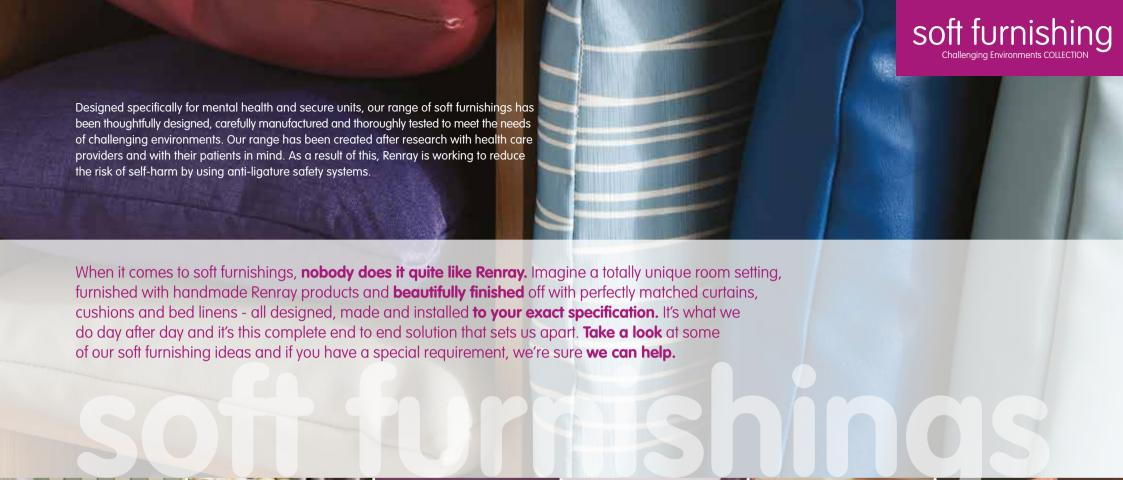






Fitting and installation







Curtain Tracks

As standard we use a white aluminium curtain track with siliconised gliders (gliders run on the underside of the track to minimise ingress of dust and dirt). Other options:

• Electric track - switch or infra red remote control operated.

Anti-ligature tracks

Available with pop out gliders or snap hooks if required. Safe release tracks and gliders allow a controlled release of the curtains from the track.

Cubicle tracks

We use a white aluminium ceiling suspended system as standard, which uses roller glides with integral stainless steel hooks. Available with anti-ligature brackets if required.

Curtain poles

Wooden curtain poles in 28mm, 35mm and 45mm diameters.

Metal curtain poles in 19mm, 28mm, 35mm and 50mm diameters.

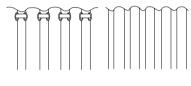
curtain headings



Pencil pleat

Pinch pleat

Goblet




Wave effect


curtain styles



Contrast top border



Contrast bottom border



Leading edge



Buttons

pelmets



Straight box



Eyelet



Asymmetrical



Eyelet

Centrepiece



Crescent shaped



Shaped

Box with centrepiece



Piped two-tone



Arc shaped

valances

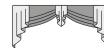


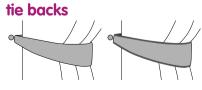












Crescent shaped

Crescent shaped piped

Pencil pleat

Pinch pleat

Goblet pleat

Box pleat

Swags and tails

Swags and tails with corner tie



Finishing soft touches that help soften the feeling of a room.


Our extensive range of soft furnishings means we can provide the finishing touch to make the difference. We manufacture and supply all ranges of sheets, guilted throws, bed runners, flat sheets, bedspreads, cushions, pillow cases, duvet covers and more. Renray offers a wide range of made-to-order curtains and blinds to complement any room. We offer a complete measuring, design and fitting service. We work with all major fabric designers ranging from traditional elegance to boutique chic - there is something for everyone.




Roller

Square

blinds





Venetian



Roman plain



Roman contrast panel



Roman eyelet

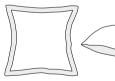
cushion designs







Buttons sewn on Buttons pulled through



Oxford



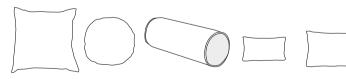
Contrast face



Contrast trim



cushion types



Square

Circular

Bolster Small rectangular

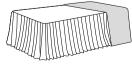
Rectangular

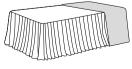
bed throws and valances

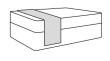
Piped













Plain

runners









Bed throw

Fitted bedspread

Fitted bedspread with frilled skirt

Double sided

Contrast trim

Chanel auilted

Diamond auilted

Beautifully designed.

Renray offers a full project management service with design advice and planning, product specification and full installation. From a client's initial concept, we quickly turn an idea into an innovative product solution - this is backed with full market trend analysis, aesthetics and sector styling considerations, R&D and product testing.

Our in-house Autocad design service is on hand to help you to visualise your project and optimise your available space.

Space planning and Autocad facilities - all part of the Renray service.

Concept to completion

Stage 1 Concept drawing

Stage 2 Rendered image



Stage 3 Production



Stage 4 Installed on site









how we do it

With **45 years' experience** behind us, our craftsmen consistently produce **quality furniture** and interiors from our **own factories** based in the UK and in Europe.

Classic bedroom floor plan render

Challenging environment bedroom render

Bedroom render

Classic bedroom render











Bespoke furniture.

If you have a very particular health care furniture requirement, and don't think you can see a solution within our existing range, don't despair.

While Renray has the resource and capability to undertake very large projects, at the other end of the scale we have the expertise to design and build bespoke one-off items.









Professionally made.

With 45 years' experience behind us, our craftsmen consistently produce quality furniture and interiors from our own factories based in the UK and in Europe. Together these total over 100,000 sq ft of production space.

Quality control is paramount at Renray and we use only the best materials such as premium kiln dried beech, best construction methods using mortice and tenon joints, and best technical capabilities using state of the art digital technology.

Why Renray?

- Manufacturing high quality furniture since 1966
- UK and European design and manufacturing operations
- Largest in-house turnkey operator in the UK
- In-house logistics with weekly delivery service mainland UK and Ireland
- Experienced uniformed drivers and installation teams
- DABS checked
- Free room placement unpacking and packaging removal
- Furniture and furnishings compliant to approved British Standards
- 5 year warranties on curtains, frames and bedroom furniture
- Express delivery ranges available*
- * Certain items are available for express delivery from stock within 10 working days from receipt of order.



Carefully installed.

- * In-house logistics with weekly delivery service to all areas in the UK and Ireland from our 32 swap body fleet
- Products are delivered by our own team of experienced, CRB checked, uniformed drivers
- Free room placement unpacking and free packaging removal
- Highly trained staff with many years' experience in the careful treatment of installing turnkey solutions
- DABS checked.



Renray Healthcare is a member of the British Contracting Furniture Association and has agreed to the membership code of practice, which is a commitment to providing outstanding customer satisfaction. Membership number: 277/1112/P





Renray Healthcare is a member of the British Healthcare Trades Association and has undertaken to abide by the BHTA Code of Practice. Membership number: 0004074





In-house logistics with weekly delivery service to all areas in the UK and Ireland from our 38 swap body fleet.

In good company.

It's all under control

When ordering any Renray product you have the peace of mind of knowing that we have been audited and accredited and have the necessary standards and business controls in place. We have achieved **ISO 14001** for our environmental management systems, **OHSAS 18001** for our health and safety management systems and **ISO 9001** for our quality management systems.

These are the professional business standards when dealing with at risk and vulnerable clients.









Renray Healthcare is accredited within the Contractors Health and Safety Assessment Scheme.

We're friendly to our surroundings

Our policy is to provide and maintain working practices that have the least detrimental effect on the global environment and therefore at Renray we are FSC certified. We operate a lean manufacturing process whereby all our products are made to order by our highly skilled workforce.



The mark of responsible forestry

We're the UK's number 1

When it comes to manufacturing and supplying furniture to the health care sector, Renray is the leading and largest supplier.

Our commitment to our growing client list and product range will ensure that we will continue to maintain this accolade, enabling us to consistently offer the best value range of furniture and interiors in the marketplace.

We're socially responsible

We recognise that safety, health, the environment and quality are all part of business performance. We are committed to achieving a high level of performance in everything we do and that is reflected in the quality of our end product and service.

We make it all for you


Nearly all of our products are made to order with some ranges available at very short notice. For a competitive quotation please contact our Sales Office on **01606 593456.** One of our nationally based Area Sales Managers will be happy to arrange a meeting at a location of your choice to discuss your needs.

We make things easier for you

At Renray we encourage factory tours and showroom visits to see the product first hand. We offer a weekly delivery service and many of our core products are available on an Express Delivery service which can range from next day to 10 working days.

We have a dedicated nationwide salesforce

In mainland UK and Ireland, who can call on you at very short notice. Our after sales service is designed to make sure that customer satisfaction is maintained right through the process which is why our customers keep returning time after time.



With 45 years' experience behind us, our craftsmen consistently produce quality furniture and interiors from our own factories based in the UK and in Europe. Together these total over 100,000 sq ft of production space. Quality control is paramount at Renray and we use only the best materials such as premium kiln dried beech, best construction methods using mortice and tenon joints, and best technical capabilities using state of the art digital technology.

These nationally recognised standards include:

BS 5852 Part 2, Crib 5 Flame Retardancy BS EN 15373:2007 Strength and Durability BS EN 7176:2007 Resistance to Ignition BS 5867-2 type B and C Fabric for curtains, drapes and blinds BS 7177:2008 Resistance against ignition of mattresses, mattress pads, divans and bed bases

Wood finishes

All Renray products are available in the following choice of standard colour finishes: Wider colour options are available for specific projects on request.







Pippy Oak

Beech

Light Oak

Walnut

Upholstery and dual fabrics

Dual fabric finishes are available as an option on many styles of our chairs. Plus all chairs are available in a wide variety of fabrics, faux leathers and vinyls.









specification

Specification by furniture range



Boston range

- Shaker style
- 18mm vinyl wrap tops
- 18mm MFC carcass and drawer boxes
- 18mm MFC backs on all units
- Skirting cut outs on all units and inset back
- 18mm MFC drawer bases
- Metal runners
- 18mm MDF vinyl wrap drawer and door fronts
- Three 170° hinges on wardrobes and two 95° hinges on bedside cabinets
- Rounded corners and edges
- Chrome D handles



Chicago range

- 25mm bowed vinyl wrap tops
- 18mm MFC carcass and drawer boxes
- 18mm MFC backs on all units
- 18mm MFC drawer bases
- Metal runners
- 18mm MDF vinyl wrap drawer and door fronts
- Three 170° hinges on wardrobes and two 95° hinges on bedside cabinets
- Rounded corners and edges
- Chrome inset handles



Denver range 18mm standard specification

- Inset back for reduced ligature risk and stability
- Solid drawer boxes
- No CAM fixings used
- 22mm tops and 18mm back, base, doors, drawers and drawer bases
- Four sided drawer boxes with added drawer fronts
- Skirting cut-outs (bedroom furniture only)

CE Specification

- Piano hinges
- Non removable drawers
- Security screws
- Anti-ligature grooved shelf in wardrobes
- Anti-ligature handles

Optional

Sloping tops and doors

Denver range 25mm standard specification

- 25mm tops, back, base, sides, doors, drawers and drawer boxes
- High specification on piano hinges on doors
- Anti-ligature grooved shelf in wardrobes
- Four sided drawer boxes with added drawer fronts
- Non-removable drawers
- Security screws
- Inset back for reduced ligature risk and stability
- Solid drawer boxes
- No CAM fixings used
- Heavy duty drawer runners 68kg

Optional

• Sloping tops and doors

seating and furniture

Seating specification options



Standard specification

- One piece back leg for strength
- Mortice and tenon joints
- Renray's contact area on a joint is 283% greater than a standard dowel joint

Ranges

Bunbury, Chelford, Kingsley, Latina, Napoli, Oulton, Rimini, Somerford and Teramo.



Optional CE

specification upgrade

- Plywood seat and base
- Concealed zip and flap

Ranges

Bunbury, Chelford, Kingsley, Latina, Napoli, Oulton, Rimini, Somerford and Teramo.



Optional CE specification upgrade

- Fully reinforced
- Plywood inner and outer sides
- Plywood inner and outer back
- Plywood seat and base
- Legs secured
- No visible staples
- Concealed zip and flap

Optional

W weighted

Ranges

Belton, Harvard, Keats, Milan, Oakley, Portico and Tilbury.



Challenging environment specification as standard

- Fully reinforced
- Plywood inner and outer sides
- Plywood inner and outer back
- Plywood seat and base
- Legs secured
- No visible staples
- Concealed zip and flap

Optional

W weighted

Ranges

Flint, Jasper, Ruby, Tanzanite, Topaz and Zircon.

Bedroom furniture specification options





Standard specification

- 18mm thickness throughout
- Solid back
- 18mm solid drawers boxes
- No CAM fixings
- Inset back

Ranges

Boston, Chicago, Denver and Manhattan.



Optional CE specification upgrade

- 18mm thickness throughout
- Solid back
- 18mm solid drawer boxes
- Piano hinges
- Security screws
- Non removable drawer
- No CAM fixings and inset back
- Anti-ligature rail and handles

Optional

Sloping top and doors

Ranges

Denver 18mm CE.





Challenging environment specification as standard

- 25mm thickness throughout
- Solid back
- 25mm solid drawer boxes
- Heavy duty piano hinges
- Security screws
- Non removable drawer
- Anti-ligature rail and handles
- Heavy duty drawer runners
- No CAM fixings and inset back

Optional

Sloping top and doors

Ranges

Denver 25mm CF.



Table specification options

Standard specification

- Solid wooden legs
- **Optional** Laminate tops Ranges

CT. DT. Bistro and Manhattan.



Optional CE specification upgrade

- Solid wood legs
- Laminate tops
- Corner brackets
- L plates
- Security screws

Ranges

CT and DT.

Challenging environment specification as standard

- 30mm or 36mm thickness
- Security screws
- Heavy duty
- Laminate top (standard Quartz. optional Amber)

Ranaes

Amber and Quartz.

Designed with you in mind. Developing health care furniture to meet the needs of the user

STYLE	RANGE	Page No	Spec guide	Reinforced seat and base *1	Reinforced inner, outer back and sides *1	Legs secured *1	Security screws *1	No visible staples *1	Concealed zip and flap *1	Weighted	
Sofa and armchair	Keats	19	2	0	0	0	0	0	0		
Sofa and armchair	Harvard	11	2	0	0	0	0	0	0		
Sofa and armchair	Portico	13	2	0	0	0	0	0	0		
Sofa and armchair	Oakley	15	2	0	0	0	0	0	0		
Sofa and armchair	Belton	11	2	0	0	0	0	0	0		
Sofa and armchair	Milan	12	2	0	0	0	0	0	0		
Sofa and armchair	Tilbury	16	2	0	0	0	0	0	0		
Sofa and armchair	Ruby	16	3	S	S	S	S	S	S	0	
Sofa and armchair	Zircon	14	3	S	S	S	S	S	S	0	
STYLE	RANGE	Page No	Spec guide	Reinforced seat and base *1	Reinforced inner outer back and sides *1	Legs secured *1	Security screws *1	No visible staples *1	Concealed zip and flap *1	Weighted	Bag leg integral to frame
Jpholstered chair	Bunbury	19	2	0							S
Upholstered chair	Somerford	19	2	0							S
Upholstered chair/tub	Chelford	20	2	0			-	S	0		S
Upholstered chair/tub	Kingsley	21	2	0				S	0		S
Upholstered chair/tub	Latina	22	2	0				S	0		S
Jpholstered chair/tub	Modica	67	2	0				S	0		S
Jpholstered chair/tub	Napoli	25	2	0				S			S
Upholstered chair/tub	Oulton	23	2	0				S	0		S
Upholstered chair/tub	Rimini	25	2	0				S			S
Upholstered chair/tub	Teramo	19	2	0	0			S	0		S
Upholstered chair/tub	Jasper	25	3	S	S	S	S	S	S	0	
Upholstered chair/tub	Tanzanite	26	3	S	S	S	S	S	S	0	
Footstool	Royal	19	1								
Footstool	Straight Leg	19	1								
Footstool	Venetian	19	1								
STYLE	RANGE	Page No	Spec guide	H Bar	Laminated frame	Stackable	Security screws	Plywood seat and base	Fully reinforced	Weighted	
Dining/side chairs	Arezzo	35	1								
Dining/side chairs	Kensington	35	1	S							
Dining/side chairs	Mars	69	1			S					
Dining/side chairs	Manhattan	34	1	S							
Dining/side chairs	Venus	70	1			S					
Dining/side chairs	Chelford	40	2	S			0	0			
Dining/side chairs	Citrine	39	2	S			0				
Dining/side chairs	Coral	38	2	S			0				
Dining/side chairs	Finland	36	2		S	S	0				
Dining/side chairs	Rose	38	2	S			0	0	-		
Dining/side chairs	Venetian	37	2		S	S	0				
Dining/side chairs	Flint	43	3				S	S	S	0	

and carer to enhance the environment.



Road Five, Winsford Industrial Estate, Winsford, Cheshire CW7 3RB Tel: +44 1606 593456 Fax: +44 1606 861354

Email: sales@renrayhealthcare.com

www.renrayhealthcare.com

Colours may vary due to the limitations of the printing process.