

Bedrooms designed with you in mind

Renay

For the last five decades, customers have turned to Renray to supply high quality healthcare and medical furniture for their care facilities.

We manufacture and assemble all our healthcare furniture in our own purpose built factory in Winsford, Cheshire, as well as in Europe to British Standards. Our products are stylish and comfortable, designed with both you and your service users in mind.

Good design is at the heart of what we do, from chairs in a range of upholstery fabrics, tables in a range of finishes and accessible beds and mattresses. When it comes to soft furnishings, nobody does it quite like Renray. It's what we do day after day and it's this complete end to end solution that sets us apart.





Contents

Bedroom Ranges	4.
Aspen	6.
Glendale	10.
Denver	14.
Boston	18.
York	22.
Albany	26.
Dementia Bedroom Furniture	30.
Ranges Overview	38.
Headboards & Mirrors	42.
Bedroom Chairs	44.
Beds & Mattresses	48.
Soft Furnishings	60.
Flooring Solutions	64.
Options / Technical / Specifications	66.
Renray Credentials	70.



renrayhealthcare.com | 01606 593 456 | info@renrayhealthcare.com

Ranges


One of the many things we've learnt from listening to the needs and requirements of care home managers over the last 50 years is that one size does not fit all when it comes to furnishing their facilities.

In this brochure, you'll discover inspirational interiors in a range of styles. Ranges can be complemented with a choice of soft furnishings that transform rooms into comfortable, homely spaces. We have quite literally thousands of combinations of colours, fabrics and styles available, and our skilled designers can work closely with you to ensure that you get the look and feel that you want. We hope this brochure offers inspiration, but our interior specialists are also on hand to make recommendations if you're still unsure about what will work in your space.

For now, browse our sophisticated ranges and get in touch with a member of our team if we can help with your next project – we'll be happy to help.







Aspen

One of our most sumptuous ranges, Aspen is a collection of luxury the stylish drawers and wardrobes are easily accessible, hard-wearing and minimalist. The high back of the Tuscany chair offers comfort and support for relaxing, while the Monza side chair fits perfectly beneath the freestanding four drawer dressing table. Personalise Aspen by choosing from a number of finishes and upholstery options.

A. Aspen Bedside Unit with 2 Drawers and Lock

Code: ASP118L W555 x D455 x H545mm

B. Aspen 30" 4 Drawer Chest

Code: ASP245 W905 x D455 x H835mm

C. Aspen Free Standing 4 Drawer Single Dressing Table

Code: ASP514 W1375 x D455 x H795mm

D. Tuscany High Back Chair

Code: TUS W700 x D770 x H1100mm

E. Carer Profiling Bed

Code: CAR1000K Wood finish: Satin blackwood and cashmere. Side rails not shown. Includes key side rail lock down facility

i. Soft Furnishings

We supply curtains, cushions, throws and more in a variety of fabrics to add the finishing touch to any room. See our range on p60

Wood finishes:



Golden Oak Walnut FSW
OGO





REQUEST A SWATCH SAMPLE

You can request a sample of any of our upholstery fabrics by calling 01606 593 456 or email info@renrayhealthcare.com




Aspen 30" 4 Drawer Chest Code: ASP245 W905 x D455 x H835mm







Aspen Free Standing 4 Drawer Single Dressing Table Code: ASP514 W1375 x D455 x H795mm







Glendale

A. Glendale Bedside Cabinet

Code: GLE116L W417 x D427 x H650mm

B. Glendale 4 Drawer Chest

Code: GLE245 W767 x D427 x H850mm

C. Glendale Double Wardrobe

Code: GLE355 W1000 x D602 x H1800mm

D. Cranbourne High Back Armchair

Code: CRA W762 x D870 x H985mm

E. Elite 4 Section Bed

Code: E2000LK Wood finish: Odessa golden oak Includes full length wooden side rails and key side rail lock down facility

F. Elite Overbed/Chair Table Code: E10V

Wood finishes:



Golden Oak MUS + OGO

Odessa Golden Oak OGO

with recognised British standards

Glendale Glendale 6 Drawer Dressing Table Code: GLE6DT W1815 x D427 x H830mm



Shrewsbury Tub Chair Code: SHRT W660 x D584 x H813mm



Cranbourne High Back Armchair Code: CRA W762 x D762 x H965mm









Beautifully
Designed
Require design advice
and planning?
See page 61



Glendale Wall Mirror Code: GLEWM W450 x H1100mm





Denver

Function and style go hand-in-hand when it comes to our Denver range, with soft, curved edges offering not only a unique look but Walnut up to lighter, brighter Odessa Golden Oak. The Chelford side

A. Denver 3 Drawer Bedside Unit And Lock

Code: DEN117 W457 x D500 x H660mm

B. Denver 30" 4 Drawer Chest

Code: DEN245 W762 x D500 x H660mm

C. Denver Double Wardrobe 2 Drawer

Code: DEN325 W762 x D603 x H1829mm

D. Kingsley High Back Chair

Code: KINH W610 x D711 x H1041mm

E. Carer Low Height Electric Profiling Bed

Code: CAR1000K Wood finish: Pippy oak
Includes full length wooden side rails &
key side rail lock down facility


i. Soft Furnishings

We supply curtains, cushions, throws and more in a variety of fabrics to add the finishing touch to any room. See our range on p60

Wood finishes:

CAREFUL INSTALLATION

Our own national team of fitters carefully install everything to your complete satisfaction. Free room placement & removal of packaging









Denver Double Wardrobe Code: DEN325 W762 x D603 x H1829mm



Denver Bedside Unit With Door And Lock Code: DEN116L W457 x D500 x H660mm







Boston

Our Boston range offers a huge number of furniture pieces to suit any living space. Our lockable Boston bedside unit comes with either door and drawer or three drawers, offering ample room for secure storage. Brushed steel D-shaped handles adorn the beautifully designed chests, which come in either wide, three drawer or narrow and tall four drawer options to accommodate rooms of any size and shape. Our Blenheim high back chair offers a modern take on an old classic.

A. Boston Bedside Unit with lockable draw and door

Code: BS116L W445 x D457 x H660mm

B. Boston Wardrobe with 2 Doors and an Open Section

Code: BS335 W900 x D584 x H1829mm

C. Boston 30" 4 Drawer Chest Code: BS245

W762 x D457 x H825mm

D. Blenheim High Back Chair

Code: BLE W790 x D710 x H1120 mm

E. Elite 4 section Low Height bed

Code: E2060LKPH Wood finish: Odessa golden oak Includes full length wooden side rails and key side rail lock down facility and padded headboard

i. Beds

Our profile, divan, fixed height and low height profile beds are stylish and welcoming while being extremely functional. See the range on p48

Wood finishes:









RELIABLE DELIVERY

In house logistics with weekly delivery service to mainland UK & Ireland





Boston 24" 4 Drawer Chest Code: BS244 W610 x D457 x H825mm



Boston 30" 3 Drawer Chest Code: BS235 W760 x D457 x H650mm



Boston 3 Drawer Bedside Unit and Lock Code: BS117 W445 x D457 x H660mm



Boston Bedside Unit with Door and Lock Code: BS116L W445 x D457 x H660mm



Monza Side Chair with Button Code: MONZB W460 x D590 x H860mm



Blenheim High Back Chair Code: BLE W790 x D710 x H1120 mm



Boston Free Standing 3 Drawer Single Dressing Table Code: BS514 W1230 x D450 x H760mm



Boston Single Headboard Code: BS600 W900 x H400mm





Boston Full Length Wall Mirror Code: BSWM W425 x H1120mm




Boston Top Box Code: BS415 W762 x D603 x H400mm



Boston Double Wardrobe Code: BS315 W762 x D600 x H1829mm



Boston Double Wardrobe 2 Drawer Code: BS325 W762 x D600 x H1829mm



York

A. York 2 Drawer Bedside Cabinet

Code: YOR118L W445 x D457 x H660mm

B. York 3 Drawer Chest

Code: YOR238 W762 x D457 x H915mm

C. York Double Wardrobe

Code: YOR315 W762 x D584 x H1829mm

D. Teramo Low Back Chair

Code: TERL W670 x D640 x H840mm

E. Elite 4 section bed

Code: E2000LK Wood finish: Pippy oak
Includes full length wooden side rails & key side rail lock down facility

i. Chairs

Whether you're looking for a sumptuous recliner or a comfortable bedside seat, we have a vast range to suit you. Find them on p44

ii. Flooring

All of our under foot solutions – from carpet to wood-style flooring - is designed with safety, cleanliness and comfort in mind. See our selection

Wood finishes:



Pippy Oak & White PO + PW

PROFESSIONALLY MADE

Renray products are independently tested and with recognised British standards












CAREFUL INSTALLATION

Our own national team of fitters carefully install everything to your complete satisfaction



Albany

Simple straight lines and brushed steel D-shaped handles make the Albany range sophisticated and modern. Finished in Odessa Golden Oak, it'll fit in with your existing décor if an entire refurbishment isn't in your plan. In our affordable range, the Albany range is inexpensive without looking or feeling cheap. With a double wardrobe, dressing table, wing back chair bedside unit and chest of drawers available, it's a stunningly simple option

A. Albany Bedside Unit With Door and Lock

Code: ALB116L W450 x D432 x H650mm

B. Albany 5 Drawer Chest

Code: ALB255 W815 x D432 x H855mm

C. Albany Double Wardrobe

Code: ALB315 W815 x D610 x H1800mm

D. Broxton Low Back Chair Code: BROL

Code: BROL W780 x D720 x H890mm

E. Elite 4 Section Low Height bed

Code: E2060LKPH Wood finish: Odessa golden oak Includes full length wooden side rails and key side rail lock down facility and padded headboard

i. Chairs

Whether you're looking for a sumptuous recliner or a comfortable bedside seat, we have a vast range to suit you. Find them on p44

ii. Beds

Our profile, divan, fixed height and low height profile beds are stylish and welcoming while being extremely functional. See the range on p48

Wood finishes:



Fireside Select Odessa Walnut FSW Golden Oak OGO



Oxide Vintage Oak & Cashmere OVO+CM

REQUEST A SWATCH SAMPLE

You can request a sample of any of our upholstery fabrics by calling 01606 593 456 or email info@renrayhealthcare.com





Albany Double Wardrobe Code: ALB315 W815 x D610 x H1800mm



Albany Free Standing 4 Drawer Single Dressing Table Code: ALB514 $W1270 \times D432 \times H762 mm$



Albany Bedside Unit With Door and Lock Code: ALB116L W450 x D432 x H650mm



Albany 5 Drawer Chest Code: ALB255 W815 x D432 x H855mm



Finland Stacking Chair Code: F833 W550 x D530 x H850mm



Finland Stacking Armchair Code: F834 W550 x D530 x H850mm



yhealthcare.com | 01606 593 456 | info@renrayhealthcare.com

Dementia

With a growing number of specialised dementia care facilities being opened throughout the UK, Renray have developed a completely new range for people with dementia. A culmination of great design, technical excellence and quality production, this refreshingly different collection incorporates a number of unique features designed to make life a little easier with these functionally obvious products.

The important features and benefits of the ranges include:

- Vinyl wrapped with curved, smooth edges and corners for safety
- Easy wipe clean surfaces for infection control
- Wood grain that is plain and simple, not heavily patterned, so it doesn't cause confusion or concern (which can happen to some, but not all dementia sufferers)
- Contrasting, clearly visible easy to use handles (Boston)
- Option of viewing panels so items within them can be seen, to help with cognitive and visual impairment
- Stable and comfortable seating enabling residents to use for prolonged periods
- Subtle not dramatic patterns on fabrics (as strong patterns can cause concern to some, but not all, dementia sufferers)

PROFESSIONALLY MADE

Renray products are independently tested and manufactured in accordance with recognised British standards











Define Edges

Simple things can make life for someone with dementia a lot easier, such as contrast piping on the edge of seating or beds.



Boston Wardrobe With Two Doors, One Door Has Perspex Panels

Code: BS315P W762 x D584 x H1829mm



Boston Free Standing 3 Drw Dressing Table With Perspex Panels

Code: BS514P W1143 x D457 x H762mm



Boston Memory Box (Lockable) with Shelves Code: BS810P+PO W300 x D104 x H600mm



open section or with perspex viewing panel, are designed to help those with cognitive and/or visual impairments.



Code: SAN W670 x D640 x H840mm



Amesbury Chair Code: AMEW W813 x D813 x H1041mm



Boston Bedside Unit 1 Drw Lockable & 1 Door With Perspex Panel/Door

Code: BS116LP W445 x D457 x H660mm



Boston 30" 4 Drawer Chest With Perspex Panels Code: BS245P W762 x D457 x H610mm



Boston Wardrobe With 2 Doors and an Open Section

Code: BS335 W900 x D584 x H1829mm



Delaware

A. Delaware Bedside Unit with Door and Lock

Code: DEL116LBH W445 x D457 x H660mm

B. Delaware 30" 4 Drawer Chest

Code: DEL245BH W762 x D457 x H610mm

C. Delaware Double Wardrobe with Open Section

Code: DEL335BH W1000 x D600 x H1800mm

D. Modica High Back Wing Chair

Code: MODW W830 x D700 x H1160mm

E. Elite 4 Section Low Height bed

Code: E2060LKPH Wood finish: Odessa golden oak Includes full length wooden side rails and key side rail lock down facility and padded headboard

i. Chairs

Whether you're looking for a sumptuous recliner or a comfortable bedside seat, we have a vast range to suit you. Find them on p44

ii. Flooring

All of our under foot solutions – from carpet to wood-style flooring is designed with safety, cleanliness and comfort in mind. See our selection on p64


Wood finishes:



Odessa Golden Fireside Select Pippy Oak Oak OGO Walnut FSW PO

SITTING COMFORTABLY?

We are known for our technical and clinical expertise which look good, but are specially and long term performance.





Chelford Side Chair Code: CHE W495 x D470 x H889mm



Delaware Top Box Code: DEL435BH W1000 x D600 x H400mm



Delaware Double Wardrobe Code: DEL335BH W1000 x D603 x H1829mm



Chelford Side Chair with Arms

Code: CHEWA W495 x D470 x H889mm

Code: DEL514BH W1230 x D457 x H762mm



We supply curtains, cushions, throws and more in a variety of fabrics to add the finishing touch to any room. See our range on **p62**



Delaware Bed Unit with Door & Lock Code: DEL116LBH W762 x D603 x H1829mm



Delaware Double Wardrobe Code: DEL315BH W762 x D603 x H1829mm





Delaware 4 Drawer Chest Code: DEL245BH W762 x D457 x H825mm

Overview of All Ranges

Here you can find an overview of all the ranges we offer for easy reference and comparison.

Aspen



Code: ASP118L



Code: ASP245





Code: ASP325

Boston



Code: BS116L Available on Express Delivery Service



Code: BS117



Code: BS244



Available on Express Delivery Service



Code: ASP514





Code: BS514



Code: BS315 Available on Express Delivery Service



Code: BS325



Code: BS415



Code: GLE116L



Code: GLE245



Code: GLE6DT



Code: GLE355



Code: YOR118L



Code: YOR238



Code: YOR315

Denver



Code: DEN116L



Code: DEN245



Code: DEN514



Code: DEN315



Code: ALB116L



Code: ALB255



Code: ALB514



Code: ALB315

Florida







Code: FL245



Code: FL315



Code: FL325

Concept to completion

Renray offers a full project management service with design advice and planning, product specification and full installation. From a client's initial concept, we quickly turn an idea into an innovative product solution - this is backed with full market trend analysis, aesthetics and sector styling considerations, R&D and product testing.

Our in-house Autocad design service is on hand to help you to visualise your project and optimise your available space.

Free room placement & removal of packaging

In house logistics with weekly delivery service to mainland UK & Ireland

Express delivery service available

Boston Dementia



Code: BS116LP



Code: BS245P



Code: BS514P



Code: BS315P

Boston Dementia



Code: BS335



Code: BS810P

Delaware



Code: DEL335BH Available on Express Delivery Service



Code: DEL435BH

Dual Finishes

Some ranges offer dual wood finishes as standard. This example is from the Aspen range using Satin Blackwood with Cashmere fronts to all drawers and cupboard doors.

Wider colour options are available for specific projects on request.



Delaware



Code: DEL116LBH Available on Express Delivery Service



Code: DEL245BH Available on Express Delivery Service



Code: DEL514BH




Code: DEL315BH

Wood Finishes

Please refer to range pages for wood finish options available.

Wider colour options are available for specific projects on request.



Walnut FSW



Pippy Oak PO




Beech В



Odessa Golden Oak OGO



Oxide Vintage Oak OVO



Satin Blackwood SB



White PW



Mussel MUS



Cashmere CM

Headboards/Mirrors



Glendale Single Headboard Code: GLE600 W915 x H400mm



Glendale Wall Mirror Code: GLEWM W450 x H1100mm



Denver Single Headboard Code: DEN600 W900 x H400mm

Denver 4ft Headboard Code: DEN603 W1220 x H400mm



Boston Single Headboard Code: BS600 W900 x H400mm

Boston Double Headboard Code: BS602 W1370 x H400mm



Boston Full Length Wall Mirror Code: BSWM W425 x H1120mm











Upholstered Headboard Code: HBU W915 x H400mm



Florida Single Headboard Code: FL600 W900 x H400mm

Florida Double Headboard Code: FL602 W1370 x H400mm



Upholstered 4ft Headboard Code: HBU4FT W1220 x H400mm



Florida Full Length Wall Mirror Code: FLWM W425mm x H1120mm

Bedroom Chairs



Blenheim High Back Chair Code: BLE W790 x D710 x H1120mm



Windsor Low Back Chair with Buttons Code: WINLB+QA W782 x D590 x H840mm



 $\begin{tabular}{ll} \textbf{Monza Side Chair with Button} \\ \textbf{Code: MONZB} \\ \textbf{W460 x D590 x H860mm} \end{tabular}$



Amesbury High Back Chair Code: AMEW W813 x D813 x H1041mm



Latina High Back Chair Code: LATH W750 x D790 x H1150mm



Broxton High Back Armchair Code: BRO W813 x D838 x H1028mm



Teramo Low Back Chair Code: TERL W670 x D640 x H840mm



Sandringham Chair Code: SAN W483 x D559 x H889mm



Napoli Tub Chair Code: NAP W570 x D590 x H865mm

Sitting

Comfortably?

Refer to our good

seating guide on page 69



Lucca Chair Code: LUC W570 x D590 x H865mm



Manhattan Carver Chair Code: MHNCC W580 x D530 x H970mm



Chelford Side Chair with arms Code: CHEWA W495x D470 x H889mm

Bedroom Chairs



Cranbourne High Back Armchair Code: CRA W762 x D870 x H985mm



Modica High Back Wing Chair Code: MODW W830 x D700 x H1160mm



Windsor High Back Chair with Buttons & Queen Anne Leg Code: WINB+QA W830 x D700 x H1160mm



Kingsley High Back Wing Chair Code: KINW W610 x D711 x H1041mm



Code: TERW W720 x D700 x H1195mm



Tuscany High Back Chair Code: TUS W700 x D770 x H1100mm




Kingsley High Back Chair Code: KINH W610 x D711 x H1041mm



Shrewsbury Tub Code: SHRT W660 x D584 x H813mm



Finland Stacking Chair with Curved Arms Code: F834 W550 x D530 x H850mm



Profiling Beds & Mattresses


Renray recognise how highly important it is for residents to be able to personalise their own room to try and recreate a home from home feeling. The Beds & Mattresses collection goes a long way to helping to achieve this and offers high levels of comfort, design and functionality – a proven formula for success.







Renray products are independently tested and manufactured in accordance with recognised British standards





Personal Space

The Renray Elite electrical profiling bed range has been designed to incorporate the softer, more rounded aesthetic appeal of modern domestic furniture, complimenting existing schemes and delivering a coordinated, comfortable and homely feel.

The Elite range has been designed using Renray's extensive knowledge and experience of anthropometric data to produce a care bed that truly matches the ergonomic and clinical needs of your residents.

Elite Profiling Bed Range

Model E2000LK

The standard bed with side rail lock down providing a height range and bed width to suit the majority of residents.

Model E2060LK

All the features of the E2000L but with a lower egress height to assist with falls risk residents.

Model E2400LK

A 4ft wide bed for those residents that would like or need a more spacious lying surface for either comfort or clinical reasons.

Model	E2000LK	E2060LK	E2400LK
Standard External Length	2200mm	2200mm	2200mm
External Width	1040mm	1040mm	1340mm
Variable Height Range	275 - 675mm	200 - 600mm	275 - 675mm
Safe Working Load/ Patient Weight		28 Stone / 23 Stone	
Recommended Mattress Size (L x W x D)	1965 x 850 x 150mm	1965 x 850 x 150mm	1965 x 1150 x 150mm

Code	Description
PH	Padded Headboard
NSR	No side rails

Wood finishes:





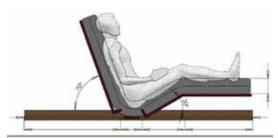
Independently Tested

While it is possible for manufacturers to 'self certify', the complexity of the standard can lead to interpretation rather than strict compliance. To ensure that the Elite range is fully compliant, Renray beds are INDEPENDENTLY tested to IEC 60601-2-52:2009.

Advanced Profiling*

The 4 profiling sections of the Elite bed range mimic the movement of the client's natural pivot point (their hip joint), with the backrest and thigh section imitating the way tissue stretches as they move from a lying to a sitting position, reducing abdominal compression while seated. This offers major benefits over conventional profiling beds:

- Reduces risk of pressure ulcers and shear and friction
- Excellent postural support
- Better respiratory positioning
- Exceptional comfort
- *Also applicable to Renray's Carer and Corus profiling bed



Side Rail Safety

An optional 'side rail lock down' facility allows senior staff to lock the side rails in the lowest position so that they cannot be used inappropriately.



Dementia Friendly

To help with this increasingly common debilitating, neurological and physical condition, the Elite bed range has a number of Dementia friendly features:

Aesthetics – compared to many care beds the Elite bed range 'looks normal' and matches room décor, causing less distress and anxiety.

Colour Contrast – 30 point Light Reflectance Values (LRVs) can be achieved by the contrast between the rubber 'bumper' beading and the head/foot end panels by defining the outer edges of the bed, reducing accidental contact and bruising.

Curves & Bumper – the rubber beading combined with the width and curvature of the head and foot end help reduce injury to residents and damage to the bed and room furnishings.

Accessories

Fallout matt

Code: EFM



Side rail pads Code: EFLSP



Pump bracket Code: EPB



Side rail extensions Code: EHESR



Mattress squab Code: ESQUAB



Storage Mode



Enhanced Comfort and Support

The Carer profiling bed was specifically designed to perfectly match the ergonomic and clinical needs of your residents. With enhanced patient positioning and optimised mattress platform, the Carer reduces shear and friction when the bed is being adjusted, by correctly supporting the user throughout the profiling range and increasing comfort.

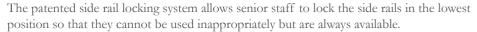
Dementia Friendly

- Simple and elegant design is in harmony with a care home setting
- Uniquely styled head and foot board design, enhancing patients' visual field, reducing the "enclosed feeling" that some beds generate
- Rounded corners for safety
- Appropriate height to prevent injury from falls
- Stable four point design as dementia users tend to use the bed as a mobility aid



Built in Safety

Accidental deaths involving profiling beds are usually associated with the incorrect use of side rails or incorrect side rails being fitted. The Carer bed range has unique fittings making it impossible to fit incorrect sides and ensuring compliance with the IEC 60601-2-52 bed standard.





Please enquire for wood finish options on the Carer bed.





Product Code	CAR1000K Carer Low Height Profiling Bed	CAR2000K Carer Profiling Bed	
Variable Height Range	195 to 600mm	195 to 700mm	
Safe Working Load	180Kg (28 st	one)	
Maximum Patient Weight	150Kg (23 stone)		
Mattress Platform Dimensions	1965 x 910mm		
Standard Bed Length x Width (External)	2207mm x 104	10mm	
Bed Length Inc. Bed Extension (External)	2322mm		



Reducing the Risk of Injury

The Renray Corus bed has a low height of 19.5cm, from mattress platform to floor, offering increased security for clients, allowing them a relaxed sleep and peace of mind, especially when combined with a falls mattress, significantly reducing injury from bed falls. However, carers can also simply raise the bed to a more suitable height when necessary for delivering care. The simple to use variable height allows greater independent movement and transfers.

Dementia Friendly Bed

- Uniquely styled head and foot board design, enhancing patients' visual field, reducing the "enclosed feeling" that some beds generate
- Rounded corners for safety
- Appropriate height to prevent injury from falls
- Stable four point design as dementia users tend to use the bed as a mobility aid
- 30 point Light Reflectance Values (LRVs) between the grey rounded corners and head and foot panels can be achieved, making it easy for the visually impaired to see the edge of the bed

Low Height Only 19.5cm

Accessories

CORSSR - 3/4 Folding side rails - standard height accommodates mattresses up to 15cm deep* CORESR - 3/4 Folding side rails - extra height accommodates mattresses up to 25cm deep*



Pippy Oak

Product Code	COR1000 Corus Low Height Profiling Bed	C0R2000 Carer Profiling Bed	
Variable Height Range	195 to 600mm	300 to 700mm	
Safe Working Load	180Kg (28 stone)		
Maximum Patient Weight	150Kg (23 stone)		
Mattress Platform Dimensions	1965 x 910mm		
Standard Bed Length x Width (External)	2163mm x 937mm (with 3/4 side rails)		
Bed Length Inc. Bed Extension (External)	2278mm		



Renray Healthcare offer a range of pressure reducing foam mattresses to fit our profiling bed ranges;



Pressure Reducing Foam Mattress Code: E3000



Engineered Pressure Reducing Foam Mattress - Code: E4000



Visoelastic Pressure Redistributing Foam Mattress - Code: E5000/ E5400



Tech Data	E3000
Length	1965mm
Width	850mm
Depth	130mm
Mattress Weight	10kg
Maximum user weight limit	120kg



Tech Data	E4000
Length	1965mm
Width	850mm
Depth	150mm
Mattress Weight	10kg
Maximum user weight limit	120kg



Tech Data	E5000	E5400
Length	1965mm	1965mm
Width	850mm	1100mm
Depth	150mm	150mm
Mattress Weight	10kg	11.5kg
Maximum user weight limit	120kg	120kg

Key Features

E3000, E4000, E5000 & E5400

- Pressure redistributing
- Turnable with monthly orientation
- Ultra two way stretch cover
- Concealed zip on 3 sides
- Hygienic, easy to clean and maintain
- Vapour permeable

- Water resistant
- Conforms to all bed profile positions
- Transverse-cut design conforms to body shape and reduces interface pressure and friction
- Channels within the foam allow greater air circulation which reduces skin macerations

E5000 & E5400 only

- Temperature sensitive Viscoelastic foam
- Conforms to body shape and reduces interface pressure

Corus High Risk Mattress Range Sleep in Comfort

Foam Mattresses

Corus very high risk pressure reducing foam mattress

Code: C3000

L1970 x W850 x D150 mm SWL 180kg

- Profile cut 3 zone castellated surface for greater immersion and better profiling
 - · Firm base layer foam

Corus very high risk firm edged pressure reducing foam mattress

Code: C4000

L1970 x W850 x D150mm SWL 250kg

- Profile cut 3 zone castellated top layer insert for greater immersion and better profiling with firm edges for safer egress and firm base layer foam
 - Modular U Shaped Base Layer


Corus very high risk REVO gel infused pressure reducing foam mattress

Code: C5000

L1970 x W850 x D150mm SWL 180kg

- REVO Gel infused Visco Elastic top layer insert to aid with temperature control, firm edges for safer egress and firm base layer foam
 - Modular U Shaped Base Layer





All mattresses are two way turn & waterproof PU cover with concealed zip on 3 sides

Foam Cushions

Corus High Risk Cushion Code: CC3000

L430 x W430 x D75mm SWL 90kg

Zoned Transverse cut foam with profiled front edge for reduced sear and improved comfort



Corus Very High Risk Cushion Code: CC4000

L430 x W430 x D75mm SWL 90kg

Zoned Transverse and lateral cut foam with profiled front edge for reduced sear and improved comfort



Corus Very High Risk Visco-Cushion Code: CC5000

L430 x W430 x D75mm SWL 90kg

REVO Gel Infused Visco-Elastic top Layer foam with profiled front edge for reduced sear and improved comfort



Cover Material

- 200g PU coated woven 2 way stretch, knitted polyester
- Washable 80°
- Water vapour permeable 8%

Fire Retardancy

• Meets the required BS EN S97-1 1995, BS EN S97-2 1985, BS 6807 1996 Section 2 Ignition Sources 0, 1 and 5 in top position

2 years on both the foam and the cover



Over the last 10 years Squirrel Medical has been developing air mattresses with improved features to better meet the changing demands of the Care Home sector.



Features Include:

- Improved exceptional pressure area care and comfort due to the ultra low profile
- Reduced mattress depth & stable lying surface to reduce the
- Low profile of mattress ensures 22cm clearance from top of the mattress to top of the side rails is easily achieved
- All mattress systems come with a "Whisper Quiet" range of pumps with quick fit hose connector
- Improved infection control via a zip-off top cover



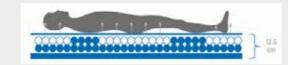
Diamond Mattress Replacement System – Very High Risk

Diamond is an active and dynamic low profile mattress replacement system providing the highest level of pressure area care and comfort.

- Effective in both the prevention and treatment of pressure ulcers, with minimal movement
- Suitable for High to Very High risk users
- Uses Ventilated "Stacked-cell" technology
- 29 narrow cells provide better support and improved profiling
- Ultra two way stretch top cover with a tough water-proof, non-slip base
- Easy to use and maintain

Key Features

- 12.5cm ultra-low profile, does not need side rail height extensions
- Stacked cell technology, giving the best possible pressure area care
- Whisper quiet pump for tranquil bedrooms
- No side rails height extensions required to comply with IEC 60601-2-52



Low profile mattress with Ventilated 'Stacked cell' Technology

Dormir Mattress Replacement System - High Risk

The Dormir is a dynamic hybrid mattress replacement system, which combines alternating air technology with the subtle use of foam.

Reducing the mattress depth to 13cms takes away the need for extra height sides whilst increasing the level of stability for a resident getting out of bed or transferring from a wheelchair. With a two way stretch top cover and innovative cell technology, the Dormir mattress delivers a high level of comfort.

Key Features

- Suitable for Medium to High Risk users
- Simple to operate and maintain
- 29 narrow cells provide better support and improved profiling
- Adjustable pressure setting for optimal patient comfort
- Whisper quiet motor does not disturb sleep
- Low profile of 13cms







Diamond & Dormir mattress ventilated 'Stacked cell' Technology

Whisper Quiet Pump

Aurora Dynamic Seating

The Aurora Seating System is designed to bring maximum flexibility of pressure area care to residents in the care home environment and is specifically sized to fit most arm chairs.

Key Features

- Supplied with or without its own pump
- Fits the pumps supplied with the Dormir MRS,
- 8 low profile transverse cells for greater seated stability
- "1 in 2" alternating cell pattern provides an effective therapy for the prevention and treatment of pressure ulcers
- Micro-Ventilated cells provide Micro Low Air Loss which helps reduce heat and moisture build-up
- 10 minute cycle time
- · Completes the 24 hour care package
- PU Top Cover for reduced pressure peaks and improved infection control
- Non-slip base and security strap



Product Codes & Data

Product Code	Diamond Standard	Diamond Extra Long	Diamond Extra Wide	Dormir Standard	Aurora Dynamic Seating
Complete System	DIA090200	DIA090220	DIA120200	DOR090200	AUR046046
Mattress Only	DIA3012	DIA306	DIA304	DOR302	AUR301
Pump Only				PUMP8525	PUMP8525
Length	1980mm	2180mm	1980mm	1980mm	460mm
Width	880mm	880mm	1180mm	880mm	460mm
Depth	125mm	125mm	125mm	125mm	75mm
Total Number of Cells	58	66	58	29	8
Sub Cell Foam	3cm visco elastic base	3cm visco elastic base	3cm visco elastic base	3cm	
Max. User Weight	243kg	243kg	243kg	180kg	108kg
Mattress Weight	9kg	10kg	12kg	9kg	2.5kg
Pump Weight	3.5kg	3.5kg	3.5kg	2.5kg	2.5kg
Warranty	2	2 years parts and labour			

Divan & Fixed Height Beds

Renray's range of divan and fixed height beds are stylish, sturdy and with a variety of wood finishes to choose from, they are the perfect for any bedroom setting.

Nautilus Mattress

An exceptional waterproof bed that is hypo-allergenic, antimicrobial and breathable. The mattress cover is 100% transfer printed polyester, impregnated and multi-coated with micro-porous polymers and flame retardant. This also makes the Nautilus very easy to clean; water-based and oilbased stains can be removed with household cleaning agents.



Abbey Single Bed (Base only) includes Head & Foot Board Code: BEDAB

W970 x D2025 x H880mm



Stretford Single Divan Bed (Base Only)

Code: BEDSB W910 x D1910 x H345mm



Queen Divan Bed & Nautilus Mattress Code: QBNM W1200 x D1905 x H600mm



Stretford Double Divan Bed (Base Only) Code: BEDD

W1350 x D1900 x H400mm



Nautilus single waterproof mattress Code: NM W915 x D1905 x H175mm Nautilus waterproof double mattress

Code: NMD W1350 x D1900 x H200mm

Additional Seating & Over Bed/ Chair Tables





Milan 2 seater sofa bed Code: MIL2SB W1562 x D1829 x H800mm







Milan single chair bed Code: MCB W965 x D1829 x H800mm

Overbed/ Chair Tables

The Elite overbed tables are lightweight, durable and easy to clean. For complete flexibility they have been designed for the patient to use both in bed and when seated in a chair.

E10V Elite non tilting overbed/chair table

Code: E10V

Height range 710mm – 1080mm Table top 900mm x 420mm

Elite Features

- Non tilting table
- 50mm twin wheel castors for easy manoeuvrability
- · Gas spring assisted height adjustment

Wolverhampton overbed table with castors

Code: WOLC

Height 710mm extends to 1050mm x W380mm x L620mm

Wood finishes being provided:









Soft furnishings

When it comes to soft furnishings, nobody does it quite like Renray. Imagine a totally unique roomsetting, furnished with handmade Renray products and beautifully finished off with perfectly matched curtains, cushions and bedlinens - all designed, made and installed to your exact specification. It's what we do day after day and it's this complete end to end solution that sets us apart. Take a look at some of our soft furnishing ideas and if you have a special requirement, we're sure we can help.







A perfect start, a perfect finish

It all starts with the mood boards. Our interior designers work with you to create the look you're after and put together the scheme you require. With literally thousands of combinations of colours, fabrics and styles, your scheme will be unique to you. Our skilled designers and estimators then go on site to take precise measurements and planning begins. We'll then talk you through your design package making sure it meets your expectations and that there are no surprises at the end, keeping you informed every step of the way.

We then set to work, always in sync with your agreed deadlines, with any unforeseen issues being reported and resolved collaboratively. The process is complete when our own national team of fitters carefully install everything to your complete satisfaction. It is this complete 'start to finish' solution that really sets Renray apart.



Step 1: Bespoke Design



Step 2: Site measuring and estimation



Step 3: Presenting the schemes



Step 4: Production and make up



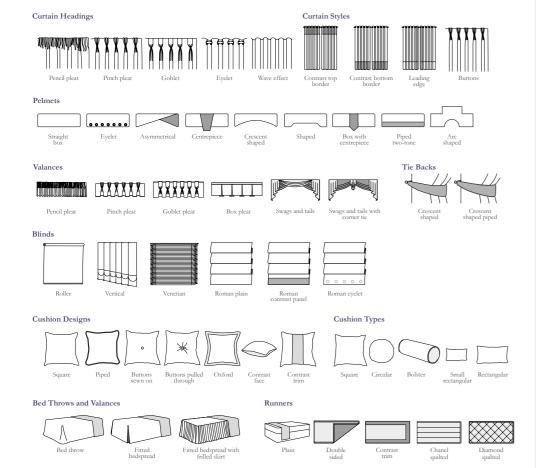
Step 5: Fitting and installation



Step 6: Finished to perfection



Our extensive range of made to order soft furnishings, curtains and blinds means we can provide the finishing touches to complement any room.



Options

Curtains, valances:

Straight, shaped, banded, pinch pleat, box pleat, goblet pleat, swags and tails, tiebacks, cubicle curtains

Blinds:

Roman, roller, vertical and venetian

Upholstered, straight or shaped variety of cushions and bedding

Luxury options available:

Upholstered pelmets, braided and handstitched pelmets and hand stitched interlined curtains.

Design, innovation, performance & installation...

Renray offer a wide range of made-to-order curtains and blinds to complement any room. We offer a complete measuring, design and fitting service. We work with all major fabric designers and are exposed to a vast range of fabrics ranging from traditional elegance to boutique chic - there is something for everyone.

Curtain Tracks

As standard we use a white aluminium curtain track with siliconised gliders (gliders run on the underside of the track to minimise ingress of dust and dirt)

Other options:

Electric track – switch or infra red remote control operated Anti-ligature track - available with pop out gliders or snap hooks if required

Cubicle Tracks

We use a white aluminium ceiling suspended system as standard, which uses roller glides with integral stainless steel hooks. Available with anti-ligature brackets if required

Curtain Poles

Wooden curtain poles in 28mm, 35mm and 45mm diameters Metal curtain poles in 19mm, 28mm, 35mm and 50mm diameters

Quotation Process

For new builds and cubicle arrangements quotations can be made using floor plans and elevations/window schedules. For existing buildings quotations, we can arrange for a no obligation site survey to be carried out by one of our Area Sales Managers or National Estimators

We operate a full fitting service carried out nationwide by our own teams of uniformed, professional fitters

We promote the use of inherently flame retardant polyester fabrics that are:

- · Guaranteed to be flame retardant for the lifetime of the product
- · Machine washable
- · Minimal shrinkage during washing
- Minimal care required little or no ironing required after laundering

Please note: Fabric samples can be sent upon request

Quality comes as standard...

- 100% fullness
- Mitred corners
- 220gram (standard weight) other options are available
- Blackout/sateen/ polyester lining
- · Blind hems Weighted joints and corners

Bedding & Cushions

Why not finish your room with Renray?

Renray are leaders in soft furnishings for healthcare environments. Our versatile outlook means we can offer a range of styles with complementary fabrics and soft furnishing accessories.

From traditional elegance to contemporary chic we are able to

Our extensive range of soft furnishings means we can provide the finishing touch to make the difference. We manufacture and supply all ranges of sheets, quilted throws, bed runners, flatsheets, bedspreads, cushions, pillow cases, duvet covers and more...

Innovative Fabrics

Why not add a touch of glamour with Renray?

We work with all the major fabric suppliers in the UK to ensure you receive the finest choice of performance fabrics.














As part of our complete start to finish solution, Renray take great care in providing appropriate flooring solutions to complement our furniture and soft furnishing schemes. This is why we only deal with the finest suppliers of carpet and flooring materials that are specially designed for use in demanding environments where safety and cleanliness are high on the list of priorities.

Clever Carpets

Renray provide an extensive range of carpets to suit any requirement. Our carpets are hardwearing and minimise the effect of visual soiling. Aiding infection control, the carpets are also designed to offer extra comfort, thermal insulation and sound absorption... innovative flooring.

We have a wide range of colours, patterns and styles so you will find it easy to select a carpet that complements your interior.

danfloor An Ulster Group Company





























Mahogany



American Oak







Rustic Oak

Oune.

Forge

Mallard

Safety Flooring

Slip resistant safety flooring for wet rooms/ ensuite and wood effect finishes for areas such as lounge and dining rooms are also available. With Warm Natural wood tones or bright coloured flooring, there is a wide choice of flooring available to create welcoming yet practical environments and are ideal where safety and aesthetics cannot be compromised. With years of experience and expert advice always at hand, we provide a full quotation, measurement and nationwide fitting service for all floor coverings by our own uniformed fitters. There is a full sampling service for colour schemes and colour boards and a dedicated Account Manager will work with you to achieve your desired look.

CAREFUL INSTALLATION

Our own national team of fitters carefully install everything to your complete satisfaction To order your samples contact carpets@renrayhealthcare.com



Upholstery dual fabrics

Dual fabric finishes are available as an option on various models of chairs. Plus all chairs are available in a wide variety of fabrics, faux leathers and vinyls.





Chair Frame Finishes

All Renray products are available in the following choice of standard colour finishes:

Wider colour options are available for specific projects on request.



Walnut

PO





Golden Oak

OGO





Oxide Vintage Oak OVO

MUS

Specifications by range



Albany range

- Inframe design
- 18mm MFC tops with PVC edging
- 18mm MFC drawer & door fronts with PVC edging
- · Chrome D handles



Aspen range

- 36mm tops
- 18mm drawer and door fronts
- Chrome D handles



Boston range

- Shaker style
- 18mm vinyl wrap tops
- 18mm MDF vinyl wrap drawer and door fronts
- Rounded corners and edges
- Chrome D handles



Delaware range

- Shaker style
- 18mm vinyl wrap tops
- 18mm MDF vinyl wrap drawer and door fronts
- Rounded corners and edges
- Scoop handle



Denver range

- 22mm bowed vinyl wrap tops
- 18mm MDF vinyl wrap drawer and door fronts
- Chrome inset handles



Florida range

- 18mm MFC tops with PVC edging
- 18mm MFC drawer & door fronts with PVC edging
- Chrome bar handles



Glendale range

- 18mm vinyl wrap tops
- 18mm MDF vinyl wrap drawer and door fronts
- · Rounded corners and edges
- · Chrome D handle



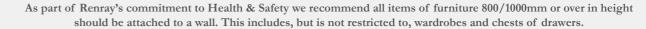
York range

- 18mm vinyl wrap tops
- 18mm MDF vinyl wrap drawer and door fronts
- · Rounded corners and edges
- · Wooden knobs



All Ranges

- 18mm MFC carcass and drawer boxes
- 18mm MFC backs on all units
- Skirting cut outs on all units and inset back
- 18mm MFC drawer bases
- Metal runners
- 3 x 170 degree hinges on wardrobes and 2 no on bedside cabinets



It is not the responsibility of Renray Healthcare to fix items to walls unless a pre agreed cost has been agreed.



Renray furniture and chairs are robust, but don't just take our word for it as we independently test our products and have the certificates to prove it, so you can order with absolute confidence.

Antibacterial coating on all wood finishes for hygiene protection

Wooden frames are supplied with an antibacterial coating. This coating incorporates an active agent which prevents bacteria surviving when in contact with the coated surface.

Independent laboratory tests prove that antibacterial coated products have a 99% kill rate of bacteria within a 24 hour period. Continuing to kill bacteria for the life of the coated surface

High performance fabrics

Amongst our extensive range of fabrics we also offer a number of anti-microbial options that are effective against MRSA as well as E.coli, Listeria, Salmonella, Legionella and other similar bacteria.

These include

- Anti-microbial fabric
- Anti-microbial impervious fabric
- Intervene fabric, which is waterproof and has added stain repellent and anti-microbial properties

Mortice and tenon joints Mortice and tenon joints are on all our chairs. Renray's contact area on a joint is 283% greater than a standard dowel joint?

Are you sitting comfortably?

We are famous for our technical and clinical expertise which ensures that our products not only look good, but are specially designed for comfort, durability and long term performance.

To ensure good posture, pressure area care, as well as comfort, it is important to have a correctly fitted chair and cushion.

Anthropometric Dimensions

Humans vary significantly in size and build. In some situations, it is sufficient to design for the smallest or largest likely dimension. In other situations, adjustable benches, chairs or devices are required for the full range of people. Renray are experts in designing products in accordance with the latest scientific evidence so we don't just create comfort, we build it in from day one and have the clinical and technical expertise to back it up. And this sets us apart from the rest.

Standard Cushion Renray Elite Cushion Low High Interface pressure

The Renray Elite cushion has been specially formulated to reduce concentrations of pressure on the patient while seated, resulting in additional comfort levels.

The Renray guide to good seating and posture

Correct seating position and chair dimensions will provide: A good sitting posture, important for activities of daily living and normal body functions e.g. respiration. Good pressure area care, by maximising the surface over which weight is carried, thereby reducing pressure and freedom for independent movement and postural changes.

Seat too wide

Offers no support or stability, the body tends to lean to one side, putting pressure on ischial tuberosities



Seat too low

An individual's body weight is supported on a small area, leading to high pressures under the coccyx and buttocks. Feet pushed forward for stability increases heel pressure.

Seat too narrow

Risk of pressure damage to Trochanters. Difficult to get in and out of the chair due to limited movement.



Seat too high

Difficult to get into and no support for the feet, leading to ankle deformities and restriction of blood flow at the back on the thigh. Heels are at risk when the patient shuffles forward for comfort.

Seat too short

The body weight is supported on a small area. The feet are used for balance and posture, leading to high pressures and discomfort, especially under the thigh.

Seat too long

Causes high pressures, especially on the back of the knees and sacrum due to limited knee and ankle flexion, leading to poor posture.



When you work with Renray, you're in very good company and here's why...

Certifications

When ordering any Renray product you have the peace of mind of knowing that we have been audited and accredited and have the necessary standards and business controls in place. These are the professional business standards when dealing with at risk and vulnerable clients.



ISO 9001 – Quality Management System



ISO 14001 – Environmental Management System



ISO 18001 – Health & Safety Management System



FSC® – Forestry Stewardship Council®

Our policy is to provide and maintain working practices that have the least detrimental effect on the global environment. We operate a lean manufacturing process whereby all our products are made to order by our highly skilled workforce. Look out for our FSC®-certified products.



CHAS – The Contractors Health & Safety Assessment Scheme



BHTA – British Healthcare Trades Association

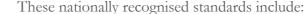


BCFA – British Contract Furnishing Association

Professionally made

With over 50 years experience behind us, our craftsmen consistently produce quality furniture and interiors from our own factories based in the UK and in Europe. Together these total over 100,000 sq ft of production space.

Renray products are independently tested and manufactured in accordance with recognised British standards.



- BS 5852 Part 2, Crib 5 Flame Retardancy
- BS EN 16139:2013 Strength, Durability & Safety. Non-domestic Seating
- BS EN 15372:2008 Strength, Durability & Seating. Non-domestic tables
- BS EN 16121:2013 Non-domestic storage. Safety, Strength, Durability & Stability
- BS EN 7176:2007 Resistance to Ignition
- BS 5867-2 type B & C Fabric for curtains, drapes & blinds
- BS 7177:2008 Resistance against ignition of mattresses, mattress pads, divans and bed bases

Carefully Installed

Renray have an in-house logistics team who co-ordinate and manage a weekly delivery service to all areas of the UK and Ireland, from our 38 swap body fleet.

Products are delivered by our own team of experienced DBS checked, uniformed drivers.

Free room placement, unpacking and packaging removal.

Highly trained staff with many years experience in the careful treatment of installing turnkey solutions.



















T: 01606 593 456 info@renrayhealthcare.com renrayhealthcare.com